Green Choice Alliance Phase III Textile Industry Report

New Standards Put Brand Responsibility to the Test



Zhaolu Environmental Protection Lvse Jiangnan Green Home of Fujian IPE Friends of Nature Envirofriends Nature University

December 2013

Authors:

Lvse Jiangnan Public Environmental Concerned Center

Zhaolu Environmental Protection and Commonweal Service Center

Green Home of Fujian

The Institute of Public and Environmental Affairs

Envirofriends

Friends of Nature

Nature University

Partner Organizations:

Nanjing Greenstone

Green Hunan

Chongqing Two Rivers Voluntary Services Center

Green Anhui

Special thanks to:

The SEE Foundation and RBF for their continued support!

Further thanks to Pianpian Huang, Tristan Evans and Tiziano Kirchner for their help with translation

Contents

Summary	3
1. Severe Water Pollution in some Areas where Textile Manufacturing is Concentrated	6
1.1 The Hangzhou Bay Area of Zhejiang	6
1.2 The Taihu Basin area of Jiangsu and Zhejiang	8
1.3 The Pearl River Delta and Pearl River Estuary in Guangdong	10
1.4 Fujian	10
1.5 Shandong	11
2. Discharge Standards for the Dyeing and Finishing Sectors have been Strengthened Substant	-
2.1 Different Stages of Implementation for the New Standard	-
2.1 Different Stages of Implementation for the New Standard2.2 Comparison of the Old and New Standards	
3. Technical Challenges in Implementing the New Standards	
3.1 The Need for New Standards to be implemented	
3.2 Feasibility of the New Standard	
3.2.1 The Dyeing and Finishing Industry has the Capacity to Substantially Red	
Emissions	
3.2.2 Pollution Control Technology	-
3.2.3 Efforts are still needed to reach the Requirements of the New Standard	
3.3 The New Standards will promote the Continuous and Healthy Development of the Tex	
Industry	
4. Implementation of the New Standard	
4.1 The New Standard Still yet to be Universally Implemented	
4.2 Textile Dyeing and Finishing Enterprises in Areas where the New Standard has b	
implemented are Breaching Discharge Standards on a Massive Scale	
4.3 New Standards Bring about New Challenges for the Disposal of Textile Dyeing Sludge.	
 Implementation of the New Standard has Greatly Increased non-Compliance Risks for Bra 	
3. Inplementation of the New Standard has Greatly increased non-compliance hisks for bra	
5.1 Performance of 49 Textile Brands in terms of Supplier Management	
5.2 Some Brands have Pro-actively Responded and pushed their Main Materials Supplier	
make Improvements	
5.3 Some Brands have not responded, even when faced with Questions over Suspec	
Compliance Problems in their Supply Chains	
Case Study 1: Polo Ralph Lauren	
Case Study 2: Uniqlo	
Case Study 3: Youngor	
Case Study 4: Tommy Hilfiger	
Case Study 5: Abercrombie & Fitch	
Case Study 6: Calvin Klein	
6. Brand Responsibility Once Again Under Investigation	
6.1 Apparel Brands and their Responsibility to be in Compliance	
6. 2 The Extension of a Brand's Supply Chain Responsibilities	
6.3 Quantitative Evaluation of a Brand's Environmental Information Disclosure	

7. Recommendations74
7.1 Government74
7.2 Enterprises74
7.3 Consumers75
Appendix 1 – Detailed Analysis of how comprehensively the New Standard has been implemented
in Different Provinces77
Appendix 2 - Introduction to "The Ferret" - an Automatic Tool to Screen Suppliers for
Environmental Violations

<u>Translation Accuracy Disclaimer</u> This document has been translated by IPE for the purposes of reference only. Due to the difficulties of translation slight differences may exist. If any questions arise related to the accuracy of the information contained in this translation, please refer to the Chinese version of the document which is the official version of the document. Any discrepancies or differences created in the translation are not binding and have no legal effect for compliance or enforcement purposes.

Summary

China is the world's main textile producer, and within China the five provinces of Zhejiang, Jiangsu, Guangdong, Fujian and Shandong account for more than 90% of national output of dyed textiles. Over the past few years, the printing and dyeing industry has become increasingly concentrated in areas such as Hangzhou Bay, the Taihu Basin, and the Pearl River Delta. Water pollution in these areas has become extremely severe, which shows that pollutant discharge is well in excess of the carrying capacity of the local environment.

This major concentration of manufacturing also creates concentrated discharge on a massive scale. Even if all this discharge were treated to the levels stipulated in the discharge standards formulated in 1992, the environment would not have the carrying capacity to cope. In order to break free of this predicament in which "discharge within the standard still pollutes", it is necessary to increase the number of pollutant discharge parameters, and make the discharge standards more stringent.

For this reason China formulated the "Discharge Standards of Water Pollutants for Dyeing and Finishing of Textile Industry (GB 4287-2012)", and began to implement them on January 1st 2013. Discharge limit values for standard pollutant indicators like COD and BOD, as well as special pollutants like aniline, were substantially tightened, and for the first time, discharge standards were introduced for pollutants such as total phosphorus, total nitrogen and AOX (Absorbable Organic Halogens).

During the investigation we found that many regions have yet to comprehensively implement the new standard. In the five provinces where the dyeing and finishing industry is most concentrated, only Zhejiang and Fujian have implemented the new standards to a relatively strict degree, and Guangdong, Jiangsu and Shandong have not comprehensively implemented them. Furthermore, in Fujian and Shandong, the discharge standard limit values shown for supervisory monitoring and for online monitoring are not the same.

In Zhejiang Province, which accounts for half the country's total printing and dyeing industry, we found that local dye houses were violating the new discharge standards on a massive scale. In the first half of 2013, over 400 printing and dyeing enterprises had breached the discharge standards, which accounted for over 90% of enterprises that breached discharge standards within the whole province.

China's printing and dyeing industry plays a decisive role in the global textile industry. When a large number of dye houses violate discharge standards, not only will it pollute the local environment, it also means there is a high risk of environmental violations occurring in the supply chains of major textile brands.

Faced with these challenges, a number of leading brands including Esquel, Puma, H&M, Nike, Adidas, Walmart, Levi's and Gap have already started to use publically disclosed data to establish a search mechanism to check their suppliers, thus actively identifying pollution problems within their supply chain. They have then been using this information to push some suppliers to take

corrective actions.

However, there are some brands like Polo Ralph Lauren, Uniqlo, Youngor, Tommy Hilfiger, Abercrombie & Fitch, and Calvin Klein that even when faced with specific questions about pollution problems in their supply chain, have still only provided a very limited response or have not responded at all.

During the investigations we discovered that suspected suppliers to a number of brands, including Polo, Uniqlo and Youngor had been violating the new discharge standards. The violations were not only for indicators like COD and color, but were also related to special control pollutants like aniline, which shows that wastewater discharge from these enterprises contains toxic substances.¹

Because the volume of water used and discharged by the textile industry is so huge, when pollutant concentrations are seriously in breach of the standards, it means that the total quantity (or mass) of pollutants discharged is also huge. During the investigation we discovered that some of the municipal wastewater treatment plants responsible for the centralized treatment of dye house wastewater were also breaching the new standards. Considering the enormous amounts of wastewater discharged by these treatment plants, if they violate discharge standards, it not only harms the environment, but can also have a detrimental effect on public health.

Brands like Polo, Uniqlo and Youngor continue to take a passive or evasive approach to violation problems in their supply chain, demonstrating that public pledges on environmental responsibility are not sufficient to ensure that enterprises in their supply chain are legal and compliant. This negative behavior by these brands violates their responsibilities to the environment, and is contrary to the pledges that they have made to consumers. At the same time, this behavior also violates the principle of fair competition based on legal compliance.

We recommend that those brands that have so far ignored violation problems in their supply chain should look to leading brands such as Esquel, H&M and Adidas for guidance, and immediately establish a search mechanism to identify violation risks in their supply chains.

For those brands that have already established regular searches, we recommend that they don't stop at just identifying risks, and should push suppliers that violate environmental regulations to carry out effective corrective actions, and also make public what those actions were. Furthermore, because pollution in the textile industry mainly comes from the upper reaches (second tier) of the supply chain, we suggest that brands extend their environmental management right into the upper tiers of the supply chain.

Disclosure of information from government inspections and monitoring is an important basis of green supply chain management. Starting this year (end of 2013), Zhejiang, Jiangsu, Guangdong, Fujian, and Shandong, where the printing and dyeing industries are largely concentrated, have begun to publish quarterly reports on key monitored enterprises. Furthermore, Zhejiang, Shandong and Fujian have already started to regularly disclose online monitoring data. We support and appreciate these new developments and recommend that they continue to be improved.

To address the problem whereby many local governments have not fully implemented the new

¹ <u>http://www.zhb.gov.cn/gkml/hbb/bgth/201007/W020100705539323851864.pdf</u>

discharge standards, we recommend that Jiangsu, Guangdong, Fujian and Shandong should follow Zhejiang's example and immediately and comprehensively implement the new discharge standard. Furthermore, we recommend that both Jiangsu and Guangdong establish online platforms and push printing and dyeing enterprises to carry out the real-time disclosure of online monitoring data, thus allowing the public to play a role in their supervision.

Finally, we call on consumers to pay attention to the serious pollution problems in the supply chains of major apparel brands, push brands like Polo, Uniqlo and Youngor to improve their purchasing practices, use their own green choices to help clean up the fashion industry, and participate in the protection of China's environment!

1. Severe Water Pollution in some Areas where Textile Manufacturing is Concentrated

Textile manufacturing makes up an important part of China's economy with over 50,000 textile factories in the country.² Textile and Apparel manufacturing is mainly concentrated in the economically developed eastern coastal regions, especially some areas of Zhejiang, Jiangsu, Guangdong, Fujian and Shandong provinces. Furthermore, the sectors of the industry with the highest intensity of discharge, the dyeing and finishing sectors, are also mainly concentrated in Zhejiang, Jiangsu, Guangdong, Fujian and Shandong. The volume of printed and dyed fabric produced in these areas was 89.89% of the national total in 2005, and this had risen to 91.37% of the national total by 2010.³ The industry is particularly concentrated in the areas of Shaoxing and Xiaoshan in Zhejiang, Wujiang and Changzhou in Jiangsu, and Shishi in Fujian.

Water pollution problems in the aforementioned areas are extremely serious and show that the total discharge loadings are well in excess of the carrying capacity of the environment.

1.1 The Hangzhou Bay Area of Zhejiang

Shaoxing County, Zhejiang province, has the highest production capacity for textile products in the whole of China.⁴ It accounts for one third of China's dyeing and printing production and is home to Asia's largest textiles market.⁵ The two textile industrial zones in Zhejiang where the industry is most concentrated are the Shaoxing Binhai Industrial Zone, and the Hangzhou Xiaoshan Linjiang Industrial Zone. Wastewater from these two zones eventually flows into the Hangzhou Bay.⁶

According to the "2011 China Coastal Area Environmental Quality Report", as one of nine main coastal bays, Hangzhou Bay's water quality was rated as extremely poor,⁷ and was classified as category IV seawater. For the water quality of the main coastal bays please figure 1 below:

² http://finance.sina.com.cn/roll/20120720/094412624951.shtml

³ Development Plan for the Dyeing and Finishing Industry in the "12th Five Year plan" http://news.chemnet.com/item/2012-02-14/1622278.html

⁴ http://www.zgqfc.gov.cn/html/marketinfo/

⁵ http://zjnews.zjol.com.cn/05zjnews/system/2010/09/08/016911651.shtml

⁶ http://issuu.com/gpchina/docs/textile-park?e=2023844/1592662

⁷ http://jcs.mep.gov.cn/hjzl/jagb/2011jagb/201301/P020130130347342283891.pdf

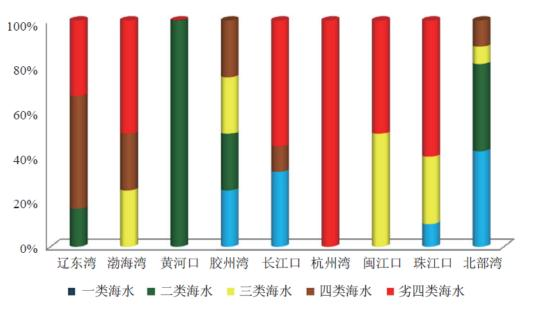


Figure 1 – Water quality of major coastal bays

Furthermore, the eutrophication index is greater than five, meaning the bay is suffers from serious eutrophication.⁸ See figure 2 below for a comparison of the eutrophication status of Hangzhou Bay and other coastal areas of China.



Figure 2 – Levels of eutrophication in Hangzhou Bay and other major coastal areas of China

⁸ http://jcs.mep.gov.cn/hjzl/jagb/2011jagb/201301/P020130130347086980714.pdf

The "2012 State of the Environment in Zhejiang Report,"⁹ describes water quality in Hangzhou Bay in a similar fashion stating that, "all water is inferior to Level IV Water Quality" and "the state of eutrophication of the water body is extremely severe".

In Shaoxing, where printing and dyeing industries are concentrated, water pollution is equally severe. According to the "Shaoxing 2012 State of the Environment Report,"¹⁰ in 2012, 65.7% of the surface area of Shaoxing City did not satisfy the function zone requirements. Please see figure 3 below for details of the quality of Shaoxing's surface water.

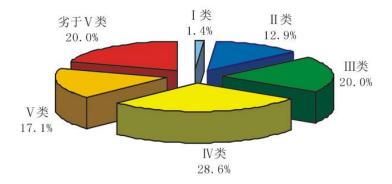


Figure 3 – Surface water quality in Shaoxing

1.2 The Taihu Basin area of Jiangsu and Zhejiang

The Taihu Basin covers Suzhou, Wuxi, Changzhou and Zhenjiang in Jiangsu; Jiaxing and Huzhou in Zhejiang, and also the municipality of Shanghai. Both Changshu and Wujiang, which are subordinate administrative areas of Suzhou, and Jiangyin, which is a subordinate administrative area of Wuxi, make up the three main bases for the area's massive textile industry.¹¹ The textile industry in Jiaxing is also highly developed.

Pollution of rivers and lakes in the Taihu Basin is also widespread. According to the "2011 Bulletin on Taihu Basin and South-East Rivers Water Resources," water quality for the whole year in the water function area only met the standard 14.2% of the time.¹² For a comparison of water quality in the Taihu Basin for 2011 please see figure 4 below:

⁹ http://www.zjepb.gov.cn/hbtmhwz/gzfw/hjzl/hjzlzkgb/201306/t20130605_285810.htm

¹⁰ http://www.sxepb.gov.cn/rt/2013/7/24/art_4735_410447.html

¹¹ http://news.timedg.com/2012-09/12/content_12061071.htm

¹² http://www.tba.gov.cn//tba/content/TBA/lygb/szygb/JCMS00000051415.html

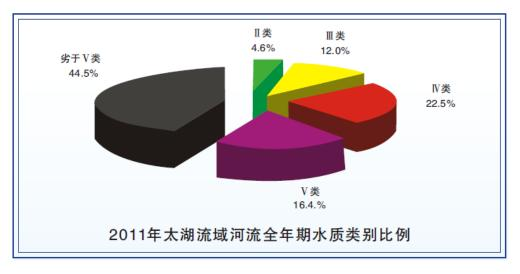
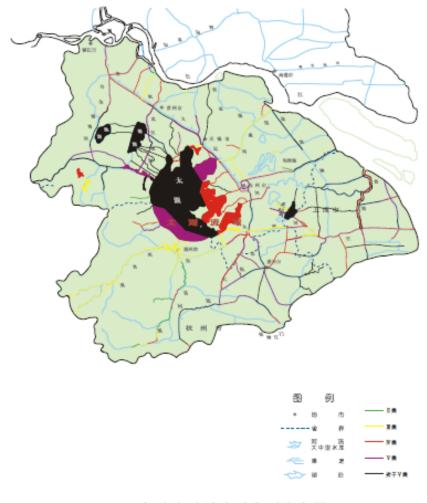


Figure 4 – Annual water quality classification in the Taihu Basin

For a map showing water quality classification in the Taihu Basin in 2011 please see figure 5 below:



2011年太湖流域水质类别分布图

Figure 5 – Map showing water quality in the Taihu Basin

1.3 The Pearl River Delta and Pearl River Estuary in Guangdong

It's difficult to be optimistic about the river and estuary water quality in the area of the Pearl River Delta, where the printing and dyeing industry is concentrated.

The "2011 Pearl River Water Resources Bulletin", published by the Pearl River Water Resources Commission, shows that for all the Water Resource Level II areas, the worst water quality can be found in the Pearl River Delta. 49.6% of the length of rivers is classified Level I-III and 24.7% is classified as inferior to Level V.¹³

The "2012 Report on the State of the Marine Environment in Guangdong,"¹⁴ shows that 6.5% of coastal surface water is rated as inferior to the Level IV "Sea Water Quality Standard". Most of this water can be found in the Pearl River Estuary and the local harbor areas. For details please see figure 6 below:



Figure 6 - 2012 State of Water Quality in Guangdong Coastal Waters

1.4 Fujian

According to the "2012 State of the Ocean Environment in Fujian Report",¹⁵ in January 2012, the sea water quality in all 13 main bays, and the Pingtan area, was category IV, or worse than Level IV. For more details please see figure 7 below:

¹³ <u>http://env.people.com.cn/n/2012/1019/c74877-19319083.html</u>

 $^{^{14}\} http://www.gdofa.gov.cn/uploads/201304091212.pdf$

¹⁵ http://www.fjof.gov.cn/extra/col17/2012 年福建省海洋环境状况公报.pdf

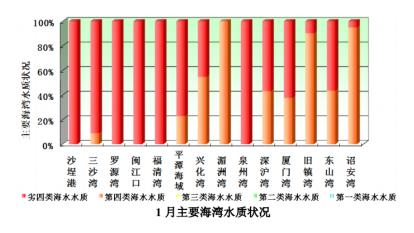


Figure 7 – January water quality for main bays in Fujian

In 2012, 69 discharge outlets were monitored. Looking at the instances when discharge standards for wastewater discharge were breached at the discharge outlets, it is possible to see that 22 outlets met the discharge standards all four times they were tested. The other 47 outlets all breached discharge standards a different number of times. Looking at the pollutant parameters that caused the breaches, the ones that were responsible for the most included total phosphorus and CODCr, with a rate of 44.9% and 26.1% respectively. The type of outlets with the highest rate of breaches were municipal discharge outlets and industrial discharge outlets, with exceedance rates of 80.6% and 70.0% respectively. For details on the pollutant parameters and type of outlets with breaches please see figure 8 below:

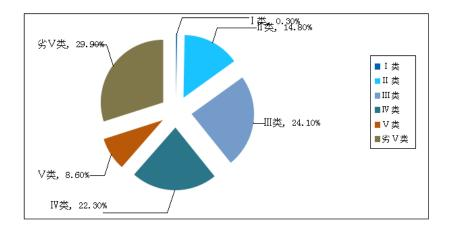


Figure 8 – Discharge channel exceedance rate for each pollutant, and discharge outlet compliance rate

1.5 Shandong

The "2012 Bulletin on Water Resources in Shandong"¹⁶ shows that out of the 291 water function zones for 2012, 87, or 29.9%, were classified as inferior to Level V. Please see figure 9 below for details of each water quality classifications:

¹⁶ http://www.sdwr.gov.cn/sdsl/pub/cms/1/2092/2123/487/5004380.html?time=20131119040347



The "2012 State of the Environment in Shandong Report," shows that during routine monitoring of river sections, 60 (45.5%) were found to surpass the Level III water quality standard; 30 (22.7%) were classified as Level IV; 17 (12.9%) were classified as Level V, and 25 (18.9%) were inferior to Level V.¹⁷

Compared with Jiangsu, Zhejiang, Fujian and Guangdong, Shandong is the only northern province with a high concentration of printing and dyeing enterprises. At the same time as facing similar pollution problems, Shandong also faces serious water shortages. The average annual water resources for Shandong are 30.3 billion m³, meaning per capita resources of 334m³, which is one sixth of total national average water resource levels, and one twenty-fifth of global average water resource levels. This means it's classed internationally as being an extremely water stressed area, because per capita average annual water resources are less than 500m³.¹⁸ Shandong generally experiences an annual shortfall of around 4 billion m³ of water annually and the capacity to exploit surface and ground water within the province is near its limit.¹⁹

¹⁷ http://news.sdchina.com/show/2633322.html

¹⁸ Acceleration in the system for more strict management of water resources, Shandong Water Conservancy Office, September

²¹st, 2010 http://www.mwr.gov.cn/ztpd/2010ztbd/qgjsxshjsjyjlh/jlfy/201009/t20100920 237603.html

¹⁹ Per Capita water resources in Shandong are too low. Next year will see an introduction of water resources control, Jilu Evening News, 10-09-2010 <u>http://news.iqilu.com/shandong/shizhengcaijing/20101009/337040.shtml</u>

2. Discharge Standards for the Dyeing and Finishing Sectors have been Strengthened Substantially

On November 18th, 2012, The Ministry of Environmental Protection (MEP) and the General Administration of Quality Supervision, Inspection and Quarantine of PRC released the, "Discharge standards of water pollutants for dyeing and finishing of textile industry (GB 4287-2012)" (hereafter referred to as the "new standard"), which revised the discharge pollutant parameters, increased pollutant control discharge requirements, and ruled on special discharge limit values for water pollutants.

Pollutant discharge standards for textile dyeing and finishing industry wastewater were first released in 1992, and were revised for the first time in 2012. These revisions were implemented on January 1st, 2013. After the revisions came into force the discharge standards of water pollutants for dyeing and finishing of textile industry (GB4287-92) were annulled.

2.1 Different Stages of Implementation for the New Standard

The new standard has different limit value requirements for its two stages of implementation. For newly built enterprises the standard is stricter and requires that from January 1st, 2013 they must adhere to the Phase II limit values. For existing enterprises there is a transitional period. Furthermore, for particularly environmentally sensitive areas, even stricter discharge limit values for water pollutants have been formulated.²⁰

2.2 Comparison of the Old and New Standards

For a comparison of the old standard, "Discharge Standards of Water Pollutants for Dyeing and Finishing of Textile Industry (GB 4287-92)²¹", and the new standard, "Discharge Standards of Water Pollutants for Dyeing and Finishing of Textile Industry (GB 4287-2012)" please see figure 10 below:

²⁰ Discharge Standards of Water Pollutants for Dyeing and Finishing of Textile Industry (GB 4287-2012),

http://kjs.mep.gov.cn/hjbhbz/bzwb/shjbh/swrwpfbz/201211/t20121109_241788.htm

²¹ Discharge Standards of Water Pollutants for Dyeing and Finishing of Textile Industry (GB 4287-92),

http://kjs.mep.gov.cn/hjbhbz/bzwb/shjbh/swrwpfbz/199207/t19920701_66583.htm

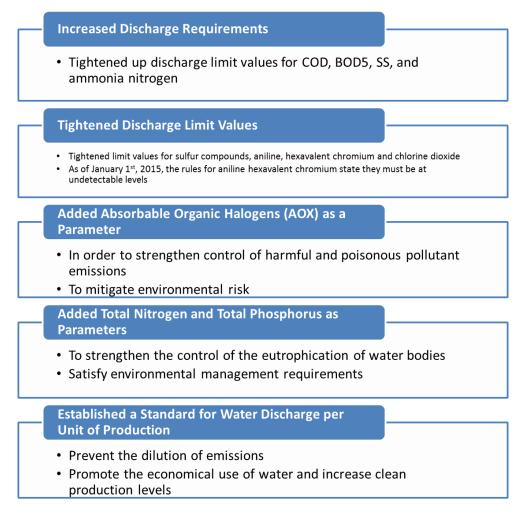


Figure 10 - Comparison of main differences and additions within the old and new standards

Special notice should be taken of the fact that the new standard has seen the removal of the Level II and III discharge standards that were included in the old standard. These have been replaced with direct and indirect discharge standards, thus substantially increasing the stringency of the discharge standard requirements, and especially the requirements on discharge into the municipal sewerage network.

Figure 11 below shows a comparison of the discharge standard for direct discharge from existing enterprises, from the new standard, compared with the Level III standard for factories constructed and put into operation after July 1st, 1992 from the old standard. The extent of the reduction in limit values between the two standards can be seen below:

Pollutant	Indirect Discharge Standard for Existing Enterprises in the New Standard (All units mg/L except pH and color)	Level III Standard for Enterprises established after July 1 st , 1992, in the Old discharge Standard (All units mg/L except pH and color)	Reduction in discharge limit values (%)	Note
рН	6-9	6-9	0	Discharge Limit Value unchanged
CODcr	200	500	60	
BOD₅	50	300	83	
SS	100	400	75	
Color	80	_	NA	Newly added to the new standard
Ammonia Nitrogen	20 30 ⁽¹⁾	_	NA	Newly added to the new standard
Total Nitrogen	30 50 ⁽¹⁾	None	NA	Newly added to the new standard
Total Phosphorus	1.5	None	NA	Newly added to the new standard
Chlorine Dioxide	0.5	0.5	0	Discharge Limit Value Unchanged
Absorbable Organic Halogens (AOX)	15	None	NA	Newly added to the new standard
Sulfides	1.0	2.0	50	
Aniline	1.0	5.0	80	
Hexavalent Chromium	0.5	0.5	0	Discharge Limit Value Unchanged
Wastewater Discharge per standard unit of production m ³ /ton of standard product	175-640	NA	NA	Newly added to the new standard
Copper	None	2.0	NA	Not in the new standard
Maximum Permitted Wastewater Discharge m³/100m of cloth	NA	2.5	NA	New Standard Changed to Water discharge per standard unit of production

Figure 11 – Specific reductions in limit values in the new standard compared to the old standard

$\overline{}$				GB 428	37-2012						-	GB4287-9	2	_				
	Standard Reference No. Pollutant	Existing Enterprises: From January 1st 2013 - 201		nuary 1st,)15 y Built ses: From	, Water Pollutant Special Limit Value		Factories Completed before January 1st, 1989, and Enterprises put into Production after Construction was Complete			Factories Completed Between January 1st 1989 and June 30th, 1992 as well as Enterprises put into Production after Construction was Complete			1st, 1992 into	completed 2, and enter production action was c	Pollutant Discharge Monitoring Location			
No.	Pollutant	Direct Discharge	Indirect Discharge	Direct Discharge	Indirect Discharge	Direct Discharge	Indirect Discharge	Level I standard	Level II Standard	Level III Standard	Level I Standard	Level II Standard	Level III Standard	Level I Standard	Level II Standard	Level III Standard		
1	рН	6-9	6-9	6-9	6-9	6-9	6-9	6-9	6-9	6-9	6-9	6-9	6-9	6-9	6-9	6-9		
2	CODcr	100	200	80	200	60	80	180	240	500	100	180	500	100	180	500		
3	BOD ₅	25	50	20	50	15	20	60	80	300	30	60	300	25	40	300		
4	Suspended Solids (SS)	60	100	50	100	20	50	100	150	400	70	150	400	70	100	400		
5	Chroma	70	80	50	80	30	50	80	160	-	50	100	-	40	80	-		
6	Ammonia Nitrogen	12 20 ⁽¹⁾	20 30 ⁽¹⁾	10 15 ⁽¹⁾	20 30 ⁽¹⁾	8	10	25	40	-	15	25	-	15	25	_	Enterprise's	
7	Total Nitrogen	20 35 ⁽¹⁾	30 50 ⁽¹⁾	15 25 ⁽¹⁾	30 50 ⁽¹⁾	12	15	None	None	None	None	None	None	None	None	None	Combined Final Wastewater Discharge Outlet	
8	Total Phosphorus	1.0	1.5	0.5	1.5	0.5	0.5	None	None	None	None	None	None	None	None	None		
9	Chlorine Dioxide	0.5	0.5	0.5	0.5	0.5	0.5	None	None	None	None	None	None	0.5	0.5	0.5	Í	
10	Absorbable Organic Halogens (AOX)	15	15	12	12	8	8	None	None	None	None	None	None	None	None	None		
11	Sulfides	1.0	1.0	0.5	0.5	Undetec- table	Undetec- table	1.0	2.0	2.0	1.0	1.0	2.0	1.0	1.0	2.0		
12	Aniline	1.0	1.0	Undetec- table	Undetec- table	Undetec- table	Undetec- table	2.0	3.0	5.0	1.0	2.0	5.0	1.0	2.0	5.0		
13	Hexavalent Chromium	0	1.5	Undet	ectable	Undete	ectable	0.5	0.5	0.5	0.5	0.5	0.5	0.5	0.5	0.5	Workshop or Production Equipment Wastewater Discharge Outlet	
14	Water discharge volume per base unit production. m3/ton of standard product	175-6	40 ⁽²⁾	140-5	75 ⁽²⁾	140-5	75 ⁽²⁾	NA	NA	NA	NA	NA	NA	NA	NA	NA		
15	Copper	None	None	None	None	None	None	0.5	1.0	2.0	0.5	1.0	2.0	0.5	1.0	2.0	Enterprise's Combined Final Wastewater Discharge Outlet	
16	Maximum Allowable Discharge per 100m2 of Cloth Produced	NA	NA	NA	NA	NA	NA		2.5			2.5			2.5			
		Notes: (1)	The batik ind	dustry shou	ld follow thi	s limit value	. (2) Differe	nt standar	d values ar	e for differ	ent types of	cloth. NA in	dicates not	applicable.				

Figure 12 – Comparison of old and new standards (all units mg/L except for pH and color)

3. Technical Challenges in Implementing the New Standards

3.1 The Need for New Standards to be implemented

Taking into consideration the document describing the new standard, as well as various development and emissions reduction plans, the following describes the background behind the new standards:

• Production capacity has become excessively concentrated, meaning total local pollutant discharge loadings are now in excess of the carrying capacity of the environment.

For example, in the areas of Zhejiang, Jiangsu, Shandong, Guangdong and Fujian, where the dyeing and finishing industries are highly concentrated, the water pollution situation is grim, which shows that total local pollutant discharge is already in excess of the carrying capacity of the environment.

• Existing Standards unable to Protect the Aquatic Environment

Pollution in China's aquatic environment continues to worsen, and water pollution incidents occur frequently. In the areas where the textile industry is concentrated, including Hangzhou Bay, and some parts of the Taihu Basin and the Pearl River Delta, the situation is grim. Under these circumstances, if all treated wastewater were to reach the GB4287-92 standard, then it would still be difficult for the environment to cope with this discharge.²²

In order to remedy the situation whereby "adherence to discharge standards still results in pollution", it has become necessary to increase the number of pollutant discharge parameters and strengthen the discharge standards.

• Controlling Pollution Caused by Centralized Treatment

Over the past few years an increasing number of textile enterprises have started to discharge into municipal sewerage systems. After some initial treatment the discharge is sent to a wastewater treatment plant for centralized collection and treatment. Because most of the enterprises discharging into the sewerage system use the Level III discharge levels from the original standard, which is fairly relaxed, this often causes a situation whereby the centralized treatment plant does not have the capacity to carry out effective follow-up treatment, which leads to the point of centralized treatment becoming the site of centralized pollution.

This problem occurs in all of the main textile producing areas of Zhejiang, Jiangsu, Shandong,

²² http://www.zhb.gov.cn/gkml/hbb/bgth/200910/W020080421492770113357.pdf

Guangdong and Fujian.²³ For example, in the Xiaoshan Linjiang Industrial Zone in Hangzhou where a lot of dyeing and finishing enterprises are concentrated, the treatment plant responsible for treating the wastewater from the industrial zone, the Linjiang Wastewater Treatment plant, had multiple records for wastewater discharge exceedances for ammonia, total nitrogen, and aniline.²⁴ In the Shaoxing County Binhai Industrial Zone in Shaoxing, where a lot of dyeing and finishing enterprises are concentrated, there is one of the biggest dyeing and finishing wastewater treatment companies in the world, the Shaoxing Water Treatment and Development Co., Ltd.²⁵ In 2013, they also had a number of instances where wastewater discharge breached standards for pH, total phosphorus, ammonia nitrogen and COD.²⁶ Furthermore, in one of China's famous silk producing towns, Jiangsu Province's Shengze town in the Wujiang city area, a specialist printing and dyeing wastewater treatment plant run by Shengze Water Treatment Development Co., Ltd.²⁸

To reach the necessary standards, the pre-treatment requirements for textile enterprises had to be made stricter, and so the standard on discharge to municipal sewerage systems needed to be strengthened.

• National Requirements for the Textile Industry to Substantially Improve Energy Efficiency and Emissions Reduction

The "National 12th Five Year Plan for Environmental Protection" clearly states that there should be a reduction in the overall discharge of COD and ammonia nitrogen, and sets a target to reduce their discharge by no less than 10% compared to 2010 levels.²⁹

At the same time, the newly released 12th five year plan energy efficiency in the textile and dyeing industries has even more ambitious requirements. It states that by 2015, energy use per unit of industry added value should be 20% less than in 2010.³⁰

If unable to reduce the scale of the textile industry then discharge standards must be tightened substantially.

²³ http://www.xsnet.cn/2013_subject/gjjstq/ldgczs/1839556.shtml

²⁴ 2013 1st and 2nd Quarter Zhejiang Key Monitored Pollution source Report,

http://www.zjepb.gov.cn/hbtmhwz/gzfw/wryjdxjcxx/

²⁵ http://www.sxepb.gov.c 无 rt/2010/11/3/art_4713_200163.html

²⁶ http://app.zjepb.gov.cn:8089/nbjcsj/

²⁷ http://www.gkong.com/zt/olympics/news_detail.asp?news_id=31045&lm=95

²⁸ http://www.ipe.org.cn/pollution/com_detail.aspx?id=705587, http://www.ipe.org.cn/pollution/com_detail.aspx?id=705590

²⁹ National Environmental Protection 12th Five Year Plan, http://www.gov.cn/zwgk/2011-12/20/content_2024895.htm

³⁰ 12th Five Year Plan for the Textile Industry,

http://www.miit.gov.cn/n11293472/n11293832/n11293907/n11368223/14439904.html

3.2 Feasibility of the New Standard

Whether looking at it from the perspective of the level of development in the textile dyeing and finishing industry, or from technical aspects of treating dyeing and finishing wastewater, the strengthening of wastewater discharge standards is feasible.

3.2.1 The Dyeing and Finishing Industry has the Capacity to

Substantially Reduce Emissions

The old standard was enacted 20 years ago, and at that time the scale of the industry, the quality of the aquatic environment, and pollution control technologies, were very different to how they are now.

Since the implementation of the old standard, there has been great progress in control technologies for water pollutants released by the textile dyeing and finishing industries, and the wider use of some of this technology has caused a significant reduction in the total emission of wastewater and pollutants. At the same time, the steady improvement of technology used in the treatment of wastewater produced from dyeing and finishing processes makes it possible for each textile enterprise to choose a treatment technique according to the wastewater's characteristics, giving the textile industry the complete ability to increase their investment in pollution control, and to reduce their emissions substantially.

3.2.2 Pollution Control Technology

In response to concerns amongst the business community about the feasibility of technological requirements, an official from the Standards Department of the Ministry of Environmental Protection has stated that for each of the control limit values in the new standard, there is mature and reliable control technologies available to ensure adherence to the standard is possible. Textile dyeing and finishing wastewater can be treated using existing biochemical processes, along with strengthened pre-treatment and deeper follow up treatment, to meet all the requirements in the newly revised standard. Furthermore, the implementation of the new standard can help to promote the use of, as well as the research and development of, new textile industry pollution control technologies.³¹

³¹ MEP Releases new Wastewater Standards for the Textile Industry, Xinhua, <u>http://news.xinhuanet.com/health/2012-</u> <u>11/28/c 124017846 2.htm</u>

3.2.3 Efforts are still needed to reach the Requirements of the New Standard

Basic outlook for treatment processes for each pollutant indicator:³²

• COD and BOD

At present, average COD from cotton pretreatment wastewater is about 3000mg/L and about 1000mg/L from dyeing and printing wastewater; after mixing, average COD is about 2000mg/L.

Pretreatment for polyester mainly involves alkali deweighting, which is split into two processes: continuous and batch. Using batch dyeing techniques, for example, COD can be up to 20000mg/L-60000mg/L. Typical dyeing and finishing businesses with alkali deweighting processes account for only 5% of wastewater volume but account for 60%, or even more, of total COD load.

The ratio of BOD/COD in dyeing and finishing wastewater is generally less than 0.2, which makes biological degradation very difficult. If BOD is less than 500mg/L and biochemical treatment is used then the discharge can reach the value set in the standard.

However, with the development of large volumes of new materials, and new auxiliary agents in the textile industry, wastewater treatment has become more difficult as chemical components contained in discharged wastewater become increasingly complex. For instance, PVA, alkali degradation substance for synthetic fiber (mainly terephthalic substances), and new auxiliary agents and other large amount of organic compounds, which are not easily biochemically degradable and often remain in dyeing wastewater, all contribute to the fact that COD concentration has increased substantially. COD removal rates for biochemical treatment systems used to be 70%, but have now decreased to 50% or even lower. Conventional chemical precipitation and floatation techniques can only remove 30% of COD from this type of dyeing and finishing wastewater.³³

• Color

Color is a characteristic of dyeing and finishing wastewater, and is the pollutant which often catches people's attention. Average dye uptake in dyeing and finishing is more than 90%, so the rate of residual dye left in wastewater is about 10%, which is the main cause of color in wastewater. With different dyes and techniques, color is commonly 200 to 500 times higher before it is treated compared to post treatment.

³² Explanation of "Discharge Standards of Dyeing and Finishing Wastewater".

http://www.zhb.gov.cn/gkml/hbb/bgth/200910/W020080421492770113357.pdf

³³ New Treatment Technology for Dyeing and Finishing Wastewater, dyeing and printing industry association of Zhejiang Province, http://www.zjyr.net/33680-1416/67062_23319.html

Through hydrolytic acidification and aerobic treatment, color can be reduced to 70-80 times the standard limit value; with strong hydrolytic acidification and a bleaching agent added at the necessary time, it can reach 40 times the standard limit value. No matter what kind of bleaching agent is used, ultimately there may still be a slight yellow color which is difficult to completely remove.

• Sulfides

Sulfides mainly come from sulfur dyes which are cheap, and are also relatively good quality. This type of dyestuff is, however, prohibited in developed countries as it is toxic. It is currently still being used by some companies in China, so it is listed in wastewater standards. The volume of sulfide contained in this wastewater is around several dozen mg/L.

Existing companies can meet discharge requirements through physicochemical pretreatment. New companies and companies located in particular emission zones are required to stop using this type of dyestuff to meet emission standards.

Aniline

Aniline primarily comes from dyestuffs, and the dye's color is formed from chromophore, part of the dye has benzene and amino acids. During the wastewater treatment process, it can be broken down into basic elements. The new standards for existing businesses have been significantly tightened, and require that from January 1st, 2015 at the latest, aniline should be at undetectable levels.

• Hexavalent Chromium

Hexavalent chromium can come from the potassium dichromate auxiliaries used in stainless steel cylinder press printing and wool dyeing. Stainless steel cylinder processes are already being phased out. Hexavalent chromium is rated as a category 1 pollutant in the "Integrated Wastewater Discharge Standards." New enterprises and those in special emission zones cannot use processes or auxiliaries in this category. Existing businesses, from January 1st, 2015, at the latest, cannot have hexavalent chromium at a detectable level in discharged wastewater. Furthermore, the new standard requires that hexavalent chromium should be monitored at the workshop or production installed wastewater discharge outlet.

• AOX (Adsorbable Organic Halogens)

Under normal conditions, AOX (adsorbable organic halogens) can combine with the total amount of activated carbon adsorption of organic compounds in halogen elements, (including fluorine, chlorine, and bromine), and are a part of the total organic halides. AOX is highly toxic and causes teratogenic, carcinogenic, and mutagenic effects.³⁴

³⁴ Explanation of the "Discharge standard of water pollutants for pulp and paper industry" (For Comments),

Pretreatment, printing, dyeing, and finishing are four sources of AOX from textile dyeing and finishing processes. Chemicals contributing to AOX are widely used for synthetic textile production, such as: flame retardants, biocides, anti-viral agents, dry cleaning, bleaching agents, and for degreasing wool. Dangers to the environment and human health from AOX are comparatively large.³⁵

Furthermore, halogen-containing chemicals used in wastewater treatment processes, such as sodium hypochlorite in bleaching agents, also cause high concentrations of AOX in wastewater created by dyeing processes.³⁶

Presently, there are two main ways of dealing with AOX, clean production, and end of pipe treatment management. For the majority of halogen-containing organic compounds, including dyes, additives and other chemical treatment products, clean production methods should be adopted. This includes the use of halogenated compounds for shrinkproof and softened finishing, non-chlorine shrink finishing processes, and halogen-containing active dyes.

End of pipe treatments include: microfiltration methods, which can reduce AOX by up to 40%; flocculation, which can reduce AOX levels by 50%. However, because the amount of flocculants required is extremely large, and some flocculants do not contain halogens, it is not a particularly good method of treatment. Activated carbon absorption is a valid treatment but costs are higher. In addition to this there is alkaline hydrolysis and microbial degradation of active dyes. These types of matter can be degraded by particular microorganisms. This kind of treatment can be carried out in the lab, but these strict conditions are much harder to implement in factory conditions.

• Total Nitrogen and Ammonia Nitrogen

Total nitrogen and ammonia nitrogen come from dyes, for instance azo dyes, and raw materials. Nitrogen and ammonia levels in normal dyeing wastewater is not particularly high, at 10mg/l and below. However, if batik processes are used then urea must be present, which can bring the level of total nitrogen up to 300mg/l, causing difficulties in getting treated wastewater to meet the necessary standards.

Ammonia nitrogen and total nitrogen levels in wastewater can be reduced through nitrification and de-nitrification, while reducing the use of nitrogen containing compounds can help with adherence to the standard. However, batik processing employs urea, which can cause total nitrogen in wastewater to be up to several hundred mg per liter. This type of wastewater is difficult to bring into compliance unless the process uses less urea, or nitrification and denitrification processing is used. Furthermore, the capacity of wastewater treatment facilities must be greatly increased.

http://www.zhb.gov.cn/gkml/zj/bgth/200910/W020071022278211098865.pdf

³⁵ AOX - A category of textile pollutants that deserves close attention to identify their source, China Textile Index,

http://www.cntma.com/Articles/2008-1-14/126555.html

³⁶ An Analysis of Textile Dyeing Industry Pollution, Xueshu Zazhi Wang, http://www.zhazhi.com/lunwen/gyjs/fzplw/29712.html

Total Phosphorus

Total phosphorus has been newly added to the standard. Considering how serious China's surface water eutrophication problems are, the pollutant needs to be controlled. Phosphorus in dyeing and finishing wastewater comes from detergents containing phosphorus. Some companies use high levels of trisodium phosphate, which means the reaching tens of milligrams per liter, this kind of wastewater requires pre-treatment.

High concentration phosphorus wastewater can go through physical and chemical pretreatment to reduce total phosphorus. By not using phosphorus surfactant compounds the standard can also be reached.

• Chlorine dioxide

In the textile dyeing and finishing industry, bleaching is an important process. Normally wastewater from bleaching contains concentration levels of chlorine dioxide of 10-200mg/L. Because chlorine dioxide is a strong oxidant, it has highly corrosive and toxic properties and requires strict emission control. Chlorine dioxide through pre-aeration can reach emission standards.

• Per Unit Production Benchmarks for Water Discharge Volumes

Per unit production benchmarks for water discharge volumes are made by setting the maximum permissible level of wastewater discharge per unit of textile product produced. The new standard is expressed in wastewater produced per ton of product, this standard is used to promote water conservation to increase the level of clean production, and to prevent the dilution of emissions.³⁷

Newly constructed enterprises, and enterprises with special discharge limits, can reach the standard limit value, which is set at 210m³/ton, through the selection of more environmentally friendly chemicals, the use of cleaner production processes, reducing water consumption, installation water saving equipment and reusing water after treatment (reuse rate of 30%).

³⁷ On average around 300 tons of water are used to produce one ton of product in China. However, over the past few years, because of efforts to reduce energy use and emissions, environmental enforcement becoming stricter, and more advanced technology being rolled out, total volumes of water used have been decreasing, but highly unevenly. Both polyester and cotton output is very large, accounting for 80% of total fiber output in 2006, which created around 250-300 m³ of wastewater per ton of product. For this reason the new standard set the water discharge limit value per ton of product to 250m³.

3.3 The New Standards will promote the Continuous and Healthy Development of the Textile Industry

Implementing the new standards will increase the requirements, in terms of environmental protection, for entry into the textile industry. It will also help reduce the discharge of water pollution, and promote the industry's healthy and sustainable development. "The release and implementation of the four standards will strongly promote the reduction of pollution emissions in the textile industry. After existing businesses implement, and reach, the phase 2 emissions limits, the discharge of pollutants will be substantially reduced, significantly benefiting the environment, with COD and ammonia discharge expected to be reduced by 68 and 70 percent, compared with 2010 levels."

4. Implementation of the New Standard

4.1 The New Standard Still yet to be Universally Implemented

The new standard should have been implemented on January 1st, 2013. In order to look into how the standard has been implemented in different areas, as well as the incidents of textile dyeing and finishing enterprises' wastewater discharge breaching the standards after the new standards came into force, we looked at the results of the key state monitored enterprises pollution source monitoring, administrative punishment records, and online monitoring data in Zhejiang, Guangdong, Fujian, Jiangsu, and Shandong.

We found that both Zhejiang and Fujian have implemented the new standard and regularly publish details about enterprise violations, with details of the violation. However, Guangdong, Jiangsu and Shandong have not fully implemented the new discharge standard. Furthermore, in Fujian and Shandong, the discharge limit values shown for supervision monitoring are different to the discharge limit values shown for online monitoring.

For details of how the new standard has been implemented in different provinces please see appendix 1.

Province	Implemented the new Standard	Disclosed the discharge
FIOVILLE	As of the (second quarter of 2013)	status of each pollutant
Zhejiang	Yes	Yes
Jiangsu	Not Completely	No
Guangdong	Not Completely	No
Fujian (As of the 3 rd Quarter of	Yes, but the discharge standard shown	
	on the supervision records and online	Yes
2013)	monitoring information is not the same	
	No. The discharge standard shown on	
Shandong	the supervision records and for online	No
	monitoring information is not the same.	

For a summary of how the standard has	been implemented in	different provinces please see:
i or a summary or now the standard has	been implemented in	amerene provinces pieuse seer

Figure 13 – Implementation status of the new standard in Zhejiang, Jiangsu, Guangdong, Fujian and Shandong

4.2 Textile Dyeing and Finishing Enterprises in Areas where the New Standard has been implemented are Breaching Discharge Standards on a Massive Scale

Our research focused mainly on the province of Zhejiang, where the new standard has been comprehensively implemented, and where there is an enormous concentration of textile mills. According to all the 2013 quarterly reports completed for Zhejiang's key pollution sources, textile enterprises are breaching the new discharge standards on a big scale.

On May 15th, 2013, the "2013 1st Quarter Zhejiang Key Pollution Source Monitoring Report" published on the Zhejiang EPB website, showed that Zhejiang Province carried out supervisory monitoring of 1089 provincially (which included national) controlled industrial wastewater pollution source enterprises, and 423 breached the discharge standards. The reason the figure was so high was because textile enterprises are breaching the new standard on a massive scale. 391 textile enterprises were found to breach the new standard, which accounted for 92.4% of all companies breaching discharge standards in the province.³⁸

The same occurred in the 2nd Quarter too. On August 27th, 2013, the "2013 2nd Quarter Zhejiang Key Pollution Source Monitoring Report" published on the Zhejiang EPB website, showed that Zhejiang Province carried out supervisory monitoring of 1091 provincially (which included national) controlled industrial wastewater pollution source enterprises, and 58.9% of these met the discharge standards. 419 textile enterprises were found to breach the new standard, which accounted for 92.4% of all companies breaching discharge standards in the province.³⁹

Details of pollutant parameter	that ex	xceeded	standards,	and	details	of hov	ı many	enterprises
breached standards:								

	Pollutant	COD	BOD	Aniline	SS	Color	Ammonia	рН
	Parameter						Nitrogen	
Date Er	nterprise							
2013 – 1 st	No. of Enterprises	354	289	176	168	150	70	70
Quarter	Breaching the							
	Standard							
	% of Total	83.7	68.3	41.6	39.7	35.5	16.5	16.5

³⁸ 2013 1st Quarter Key Pollution Source Monitoring for Zhejiang Province, Zhejiang

EPB,http://www.zjepb.gov.cn/root14/hbt/lcyxxc/201305/t20130515_285242.html

³⁹ 2013 2nd Quarter Key Pollution Source Monitoring for Zhejiang Province, Zhejiang

EPB,http://www.zjepb.gov.cn/root14/xxgk/hjjg/wryjc/wkzjdxjcyy/201308/t20130827_290841.html

2013- 2 nd	No. of Enterprises	385	326	98	197	169	
Quarter	Breaching the						
	Standard						
	% of Total	86.1	72.9	21.9	44.1	37.8	

Figure 14 – Details on how 2013 key pollution source enterprises in Zhejiang province have been breaching discharge standards

Because many of the key pollution source enterprises that showed up in the reports as having breached discharge standards were in Shaoxing and Hangzhou Bay, further research was targeted at these areas. The results were as follows:

Shaoxing: For the 1st and 2nd quarters of 2013, nearly half of all industrial wastewater key
pollution source enterprises in Zhejiang Province that were in breach of the standards were
located here.

According to the "2013 1st Quarter Zhejiang Key Pollution Sources Monitoring Report", the number of wastewater key pollution source enterprises in Shaoxing that breached the standards was 209, which was 49.4% of the total of 423 enterprises in the province that breached the standards.

On June 21st, 2013, the Shaoxing EPB replied to the post on the Shaoxing E-net Forum which stated, "A number of wastewater key pollution source monitored enterprises breached discharge standards in the 1st quarter".⁴⁰ The contents was as follows:

"On May 15th, this year, the "2013 1st Quarter Zhejiang Key Pollution Source Monitoring Report" posted on the Zhejiang EPB website, stated that out of 249 enterprises in Shaoxing, in total 209 key monitored enterprises breached wastewater discharge standards. The main reason for this was their COD levels as evaluated against the Discharge Standards of Water Pollutants for Dyeing and Finishing of Textile Industry (GB 4287-2012), which was implemented on January 1st, 2013. From the list it is possible to see that the number of enterprises in Shaoxing with COD levels above 500mg/L was 25, and the number with COD levels of between 200mg/L and 500mg/L was 141.

"After analyzing this monitoring data, the main reason why relatively few enterprises were in compliance was because there was only a three month period between the new standard being enacted and implemented. The majority of enterprises are still managing their COD discharge with a pre-treatment system designed according to the requirements in the Shaoxing Administrative Notice (2011) No. 38, where the standard for COD is 500mg/L."

Furthermore, according to the "2013 2nd Quarter Zhejiang Key Pollution Source Monitoring Report", the number of wastewater key pollution source enterprises in Shaoxing that breached discharge

⁴⁰ http://www.e0575.cn/simple/?t4568017.html

standards was 216, which was 48.3% of the total number for the province, which was 447. According to information released by the Zhejiang automatic monitoring information platform, Shaoxing Water Treatment Development Co., Ltd., which acts as a centralized treatment plant for a large volume of dyeing and finishing wastewater, also breached discharge standards numerous times.

• Hangzhou: In the 1st and 2nd quarters of 2013, many textile enterprises breached discharge standards.

The "2013, 1st Quarter Key Pollution Source Monitoring Report for Hangzhou," showed that out of 210 enterprises monitored as industrial wastewater pollution sources, 66 breached discharge standards, and out of these, 53 were in the Xiaoshan area. Out of all industries, the textile industry accounted for the most enterprises breaching discharge standards, with 57 enterprises, accounting for 86.4% of the total.⁴¹

Pollutant	COD	BOD	Color	SS	рН	Aniline	Ammonia
responsible for							Nitrogen
breach of standard							
No. of Enterprises	62	36	33	30	26	21	4
Breaching Discharge							
Standards							
Percentage of	93.9	54.5	50	45.4	39.4	31.8	6
Enterprises Breaching							
Discharge Standards							

Figure 15 – 2013 1st quarter Hangzhou key pollution source textile enterprises and the percentage with violation records

The "2013, 2nd Quarter Key Pollution Source Monitoring Report for Hangzhou," showed that out of 218 enterprises monitored as industrial wastewater pollution sources, 67 breached discharge standards, and out of these, 56 were in the Xiaoshan area. Out of all industries, the textile industry accounted for the most enterprises breaching discharge standards with 60 enterprises, accounting for 89.6% of the total.

⁴¹ 2013 1st quarter Key Pollution Source Monitoring Report for Hangzhou, Hangzhou EPB,

http://www.hzepb.gov.cn/wryhjjkxxgk/wryjc/jcjg/201307/t20130705_21728.htm

Pollutant	COD	SS	BOD	Color	Aniline	рН	Ammonia
responsible for breach							Nitrogen
of standard							
No. of Enterprises	63	39	39	37	26	19	8
Breaching Discharge							
Standards							
Percentage of	92.6	57.4	57.4	54.4	38.2	27.9	11.8
Enterprises Breaching							
Discharge Standards							

For details please see figure 16 below:

Figure 16 – Textile industry key state monitored enterprises that breached discharge standards in the 2nd quarter of 2013

To sum up, textile and dyeing enterprises operating in some of the areas where the new standard has been implemented are breaching discharge standards on a massive scale, and the number of enterprises breaching standards is actually increasing. Furthermore, according to the requirements in the new standard, as of January 1st, 2015, existing enterprises will have to implement the Phase II limit value requirements. At a scheduled time in the future the discharge requirements for a number of pollutant parameters will also be strengthened. If an enterprise cannot carry out the necessary preparations then instances of standards being breached will become much more serious.

Of particular note is the fact that the wastewater discharge compliance rate for the centralized wastewater treatment plant for the Xiaoshan area was 51.1% lower than the previous year. Evaluated against the new discharge standard for textile dyeing and finishing wastewater, Xiaoshan Linjiang Wastewater Treatment Plant's ammonia nitrogen, total nitrogen and amine pollutants were all in breach of the standards, which was the main reason why Xiaoshan's compliance rate dropped so substantially. For details of the on-site investigation into this wastewater treatment plant please see the Uniqlo case study.

Much of the wastewater discharged by dye houses into centralized sewerage networks does not meet the preliminary treatment standards. This means that the water flowing into the wastewater treatment plant is significantly in breach of the standards, which massively increases the treatment load, and leads to discharge by the wastewater treatment plant being even more severely in breach of the standards.

Because water discharged from the centralized treatment plant is discharged directly into a water body, and the volume of water being discharged is so huge, when it exceeds the discharge limit values it not only harms the environment but can harm communities and even public health.

4.3 New Standards Bring about New Challenges for the Disposal of Textile Dyeing Sludge

The current treatment of dyeing and printing wastewater essentially involves a combination of physicochemical and biochemical processes, among which activated sludge is widely employed; however, this process produces a large amount of waste sludge. After the implementation of the new standard, the higher requirements for the discharge of the dyeing wastewater has led to a further increase in the quantity of sludge.⁴²

As a dyeing enterprise in Jinghu new district of Shaoxing made known through the media, "the present concentration of COD for wastewater entering the sewerage system from dyeing enterprises was previously reduced from 1000mg/L to 500mg/L, and has been further reduced to 200mg/L this year. However, as the standard has become more stringent, the quantity of sludge produced by wastewater treatments has also increased." Mr. Dai, head of the company, has said that they used to produce one ton of sludge per day, and the company could generally dispose of it directly by incineration. However, with the current production of 5 to 6 tons of dyeing sludge per day, they need to find a new method of disposal.⁴³

In those areas where the dyeing industry is most concentrated, sludge disposal capacity is obviously not sufficient.

Data from the Shaoxing EPB shows that, "there are more than 200 dyeing enterprises in Shaoxing County, producing approximately 2100 tons of sludge every day. In addition, Shaoxing's urban area has over 50 large scale dyeing enterprises, with a daily production of approximately 400 tons of sludge. Altogether, the sludge produced daily by the dyeing Shaoxing county and Shaoxing municipality is more than 2500 tons."⁴⁴

However, the only company in Shaoxing specialized in sludge disposal is Shaoxing Central Renewable Energy Developement Co., Ltd, and the Shaoxing sludge disposal project is not yet running. Furthermore, according to the staff of the Shaoxing EPB Solid Waste Centre,⁴⁵ the sewage treatment plant can currently dispose of no more than 1000 tons of sludge per day, and has to deal with all the sludge produced by both domestic sewage and industrial sewage.

Sludge disposal capacity is obviously not sufficient, and the lack of a standard for the disposal of dyeing sludge, led in 2013 to the frequent and indiscriminate dumping of dyeing sludge in proximity

⁴² Accounting for 0.3-0.5% of wastewater treatment volumes, Differences exist with different types of wastewater treatment processes and treatment levels.

⁴³ Dyeing Sludge Tipped into Fields, Who carried out this immoral deed? Tiantian Shangbao Online Newspaper, http://epaper.shaoxing.com.cn/ttsb/html/2013-07/23/content_822484.htm

⁴⁴ Dyeing Sludge Tipped into Fields, Who carried out this immoral deed? Tiantian Shangbao Online Newspaper, http://epaper.shaoxing.com.cn/ttsb/html/2013-07/23/content_822484.htm

⁴⁵ Shaoxing EPB Solid Waste Center

to farmland and in the natural environment. With this in mind, an environmental NGO from Shaoxing, the Zhaolu Environmental Protection and Commonweal Service Center carried out a special investigation, discovering that in the areas with a concentration of dyeing enterprises, such as Paojiang and Shaoxing county, a large quantity of sludge had been dumped on the sides of the road, and even in proximity to bodies of water. For more information please see figures 17-18 below:

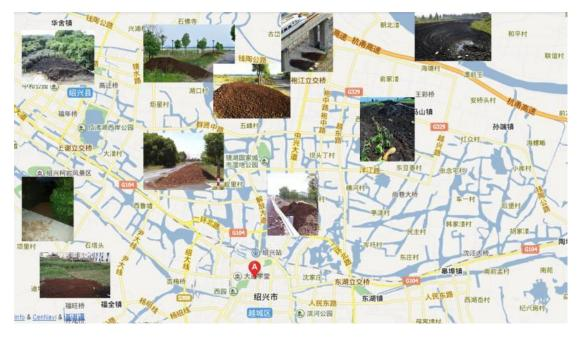


Figure 17 – Map showing where waste sludge has been dumped (Photo: Zhaolu Environmental Protection and Commonweal Service Center)



Figure18 – Fields close to where waste sludge has been dumped (Photo: Zhaolu Environmental Protection and Commonweal Service Center)

According to the staff from the Shaoxing EPB environmental monitoring station, "dyeing sludge, which is now indiscriminately dumped in Shaoxing, often contains an excessive amount of heavy metals", including lead, mercury, chromium and cadmium.⁴⁶ Samples sent by the Zhaolu Environmental Protection and Commonweal Service Center for testing by a third party also showed high levels of heavy metals.

As soon as it rains, the hazardous substances contained in the sludge can enter into the soil, changing and harming its quality. These substances can even seep into ground water and harm its quality, affecting the life of the locals and their ability to farm.

The issue of indiscriminate dumping of dyeing sludge has already drawn the attention of the local media and government, and it has been reported that in Shaoxing, four dyeing enterprises were given the maximum punishment for the illegal dumping of dyeing sludge; these were Shaoxing Plush textiles Ltd., Shaoxing Zhiren Printing and Dyeing Co., Ltd., Yuecheng Fanjiang Printing and Dyeing Co., Ltd and Zhejiang Yukai Dyeing and Weaving Technology Co., Ltd.⁴⁷ In addition to these companies, Zhejiang Weiyi Shiye Group was also found to be illegally disposing of the sludge.⁴⁸

Similarly, in the Xiaoshan district of Hangzhou, over a thousand tons of dyeing sludge has been dumped since may 2013, seriously threatening local water bodies and people's livelihoods.⁴⁹

The indiscriminate dumping of dyeing sludge shows that some printing and dyeing enterprises still can't deal effectively with the increasing amount of sludge brought about by the tightening of the standard. This also creates a new challenge for textile brands to ensure that their supply chains are in compliance.

5. Implementation of the New Standard has Greatly Increased non-Compliance Risks for Brands

As shown so far in this report, discharge from the dyeing and finishing industry is huge, and is putting massive pressure on the environment in areas where the industry is concentrated. For these reasons the discharge standards must be strengthened to reduce the industry's

⁴⁶ Dyeing Sludge Tipped into Fields, Who carried out this immoral deed? Tiantian Shangbao Online Newspaper,

http://epaper.shaoxing.com.cn/ttsb/html/2013-07/23/content_822484.htm

⁴⁷ http://epaper.shaoxing.com.cn/sxrb/html/2013-08/12/content_830066.htm

⁴⁸ http://epaper.shaoxing.com.cn/sxwb/html/2013-08/12/content_830158.htm

⁴⁹ Xiaoshan's Printing and Dyeing Sludge Incident, Day 11, Xinlanwang,

http://www.cztv.com/s/2010/xiaoqiang/replay/2013/05/2013-05-223882393.htm

environmental impact. However, a large number of dyeing and finishing enterprises have yet to fully prepare for the implementation of the new standard, to the extent that in the areas where the new standard has been implemented, there has been widespread breaches of the standard. This means that a there exists a very large environmental violation risk in the supply chains of apparel brands.

Faced with this challenge, leading brands like Esquel, Puma, H&M, Nike, Adidas, Walmart, Levi's, Gap, Marks and Spencer, C&A, Burberry and Esprit (see table below) have already started to use disclosed information to establish supply chain search mechanisms, thus proactively understanding pollution problems in their supply chains. They have also started to push a number of suppliers to take corrective actions.

However, a number of brands, including Polo Ralph Lauren, Uniqlo, Youngor, Tommy Hilfiger, Abercrombie & Fitch, Calvin Klein, Carrefour and ANTA, when faced with pollution problems in their supply chains, still make little effort to respond, or do not respond at all.

5.1 Performance of 49 Textile Brands in terms of Supplier

Management

In April 2012, as part of our previous investigations, 49 apparel brands were contacted and asked whether they understood the environmental performance of their suppliers, including dyeing and finishing suppliers. In the following months we had contact with 30 different brands. In order to fully understand how brands were managing their dyeing and finishing suppliers, on September 25th, 2012, we once again sent a letter to the 49 brands, hoping that they could answer some questions about their main materials suppliers. As of October 16th, 2013, 33 brands had responded.

On November 25th, 2013, we contacted two more brands, Hugo Boss and MetersBonwe, to ask if they understood the environmental performance of their suppliers, including those that carry out dyeing processes. As of December 2nd, 2013, neither brand had responded.

In order to evaluate the extent to which brands have pushed their suppliers to improve their environmental performance, and to push brands to more extensively and substantially publish environmental information, IPE has conducted a preliminary "Corporate Information Transparency Index" score for 48 textile brands. (For a detailed explanation of the CITI please see section 6.3.)

For the CITI scores and rankings please see the table below:

CITI Evaluation Table

		Respond	l and Follow up	Push Suppliers on Compliance & Corrective Actions				Extend Green Supply Chain Practices		Data Disclosure		Emissions Reduction		
Ranking	Brand	Respond to questions about Suppliers' Violation Records	Display an understanding of Industry Pollution Problems	Establish Supplier Screening Process	Push Suppliers on corrective actions and public explanations	Push Suppliers to Disclose Self- monitoring Data	Push suppliers to search their own suppliers	Identify main polluting sectors during a product lifecycle and push them to reduce pollution	Push Suppliers to Disclose Pollutant Discharge Data	Push Suppliers to Disclose Pollutant Transfer and Recycling Data	Push suppliers to reduce energy/water use	Push suppliers to reduce emissions	Publicity for used product recycling plans	Total
	Weighting	3	3	12	12	8	10	10	12	8	8	8	6	100
1	Esquel	3	3	12	12	0	2.5	0	0	0	0	0	0	32.5
2	H&M	3	3	9	9	0	0	5	0	0	0	0	3	32
3	Puma	3	3	9	9	0	0	0	3	2	0	0	1.5	30.5
4	Adidas ⁵⁰	3	3	9	9	0	0	5	0	0	0	0	1.5	30.5
5	Nike ⁵¹	3	3	9	9	0	2.5	2.5	0	0	0	0	1.5	30.5

⁵⁰ including Reebok
 ⁵¹ including Converse

6	Walmart	3	3	9	9	0	5	0	0	0	0	0	0	29
7	Gap	3	3	9	9	0	0	0	0	0	0	0	1.5	25.5
8	Marks&Spencer	3	3	9	6	0	0	2.5	0	0	0	0	1.5	25
9	Levi's	3	3	9	9	0	0	0	0	0	0	0	0	24
10	Zara	3	3	9	6	0	0	0	0	0	0	0	1.5	22.5
11	C&A	3	3	9	3	0	0	0	0	0	0	0	0	18
12	Burberry	3	3	9	3	0	0	0	0	0	0	0	0	18
13	Esprit	3	3	9	3	0	0	0	0	0	0	0	0	18
14	Ann Taylor	2.25	2.25	6	3	0	0	0	0	0	0	0	1.5	15
15	Mizuno	3	1.5	6	3	0	0	0	0	0	0	0	1.5	15
16	Ikea	3	3	6	0	0	0	0	0	0	0	0	0	12
17	VF	2.25	3	3	3	0	0	0	0	0	0	0	0	11.25
18	Lee Jeans	2.25	3	3	3	0	0	0	0	0	0	0	0	11.25
19	Disney	3	1.5	6	0	0	0	0	0	0	0	0	0	10.5
20	Li Ning ⁵²	3	1.5	6	0	0	0	0	0	0	0	0	0	10.5
21	Target	2.25	1.5	3	3	0	0	0	0	0	0	0	0	9.75
22	Lafuma	2.25	1.5	0	0	0	0	0	0	0	0	0	0	3.75
23	Tesco	1.5	1.5	0	0	0	0	0	0	0	0	0	0	3
24	Uniqlo	1.5	1.5	0	0	0	0	0	0	0	0	0	0	3
25	Benetton	1.5	1.5	0	0	0	0	0	0	0	0	0	0	3
26	Tommy Hilfiger	1.5	1.5	0	0	0	0	0	0	0	0	0	0	3
27	Calvin Klein	1.5	1.5	0	0	0	0	0	0	0	0	0	0	3

⁵² including Lotto

28	Armani	1.5	0	0	0	0	0	0	0	0	0	0	0	1.5
29	Fifth and Pacific ⁵³	1.5	0	0	0	0	0	0	0	0	0	0	0	1.5
30	Next	1.5	0	0	0	0	0	0	0	0	0	0	0	1.5
31	Polo Ralph Lauren	0	0	0	0	0	0	0	0	0	0	0	0	0
31	A&F	0	0	0	0	0	0	0	0	0	0	0	0	0
31	361	0	0	0	0	0	0	0	0	0	0	0	0	0
31	Карра	0	0	0	0	0	0	0	0	0	0	0	0	0
31	Guess	0	0	0	0	0	0	0	0	0	0	0	0	0
31	Youngor	0	0	0	0	0	0	0	0	0	0	0	0	0
31	Sears-Roebuck	0	0	0	0	0	0	0	0	0	0	0	0	0
31	ANTA	0	0	0	0	0	0	0	0	0	0	0	0	0
31	Cortefiel	0	0	0	0	0	0	0	0	0	0	0	0	0
31	DKNY	0	0	0	0	0	0	0	0	0	0	0	0	0
31	Victoria'sSecret	0	0	0	0	0	0	0	0	0	0	0	0	0
31	Macy's	0	0	0	0	0	0	0	0	0	0	0	0	0
31	Kmart	0	0	0	0	0	0	0	0	0	0	0	0	0
31	J.C. Penney	0	0	0	0	0	0	0	0	0	0	0	0	0
31	Giordano	0	0	0	0	0	0	0	0	0	0	0	0	0
31	Carrefour	0	0	0	0	0	0	0	0	0	0	0	0	0
31	Meters/bonwe	0	0	0	0	0	0	0	0	0	0	0	0	0
31	HUGO BOSS	0	0	0	0	0	0	0	0	0	0	0	0	0

⁵³ formally Liz Claiborne

5.2 Some Brands have Pro-actively Responded and pushed their Main Materials Suppliers to make Improvements

Out of the 33 brands that have responded, a number of them have been very active. Amongst these, H&M, Nike, Esquel, Levi's, Gap, Adidas, Reebok and Burberry's performance has been outstanding. They regularly use the pollution map database to carry out searches of their supply chain, including some of their main materials suppliers. Zara has already started to use the pollution map database to carry out initial searches of its suppliers, including a number of main materials suppliers. It should be noted that Walmart not only does regular searches of its supply chain, but has also pushed a number of suppliers (including some main materials suppliers) to provide explanations on their violation records.

Brand Supplier Violation Result of Communications The 2013, 1st Quarter Zhejiang Marks & Spencer Zhejiang Explained to IPE about Qingmao Key Pollution Source Monitoring the 1st quarter Report showed that the wastewater concentration exceedances of pollutant and discharge at the factory's provided wastewater discharge outlet breached a treatment upgrade number of the limit values in the plan. new standard. Details of each pollutant are shown below: The enterprise has already upgraded BOD (1.2), COD (1.9), color (7), their wastewater aniline (1.1).54 treatment facilities and have put these The 2013, 2nd Quarter Zhejiang into operation. **Key Pollution Source Monitoring** Report showed that, COD, BOD5, color and aniline were once again being discharged in breach of the standard.55 ITG Group⁵⁶ The 2013, 1st Quarter Zhejiang Completed 3rd Jiaxing party

As of October 31st, 2013, suppliers to Nike and M&S have been in contact to discuss problems related to the violation of the new standard. For details see below:

⁵⁴ The value in brackets shows how far over the standard value the pollutant discharge was.

⁵⁵ http://www.ipe.org.cn/pollution/com_detail.aspx?id=711290

⁵⁶ According the communications that IPE had with Jiaxing Kanglong, they were pushed by their international headquarters to

Brand	Supplier	Violation	Result of
			Communications
	Kanglong	Key Pollution Source	audit in September
	Textile Co.,	Monitoring Report showed that	2013.
	Ltd.	the concentration of pollutant	
		discharge at the factory's	Currently correcting
		discharge outlet breached a	problems discovered
		number of the limit values in	during the audit.
		the new standard. Details of	
		each pollutant that exceeded	
		the standard is shown below:	
		BOD (1.4) and COD (1.2). ⁵⁷	
NIKE	Jimay	The 2013, 1 st Quarter Zhejiang	Verbal communication
	Printing and	Key Pollution Source Monitoring	with IPE. Sent notices
	Dyeing	Report showed that, pH, COD,	from two local
		BOD, color, aniline and SS at the	wastewater
		company's discharge outlet	management
		were all in breach of the	companies about their
		discharge standard.	exceedances and
			corrective measures
		The 2013, 2 nd Quarter Zhejiang	to be carried out
		Key Pollution Source Monitoring	within a specified time
		Report showed that many	frame.
		pollutant parameters were once	
		again being discharged in breach	
		of the standard. ⁵⁸	

Figure 20 – How some brands have responded when suppliers have breached the new standards

These proactive brands still need to understand that following the strengthening of the standard, they need pay even closer attention to compliance issues in their supply chain.

 A number of brands, like Nike, Gap, H&M, Marks and Spencer and Levi's, have started to push suppliers. However, there has only been very limited communications with those suppliers in the most highly polluting dyeing and finishing sectors of the industry. There is also a lack of understanding of the root causes of these problems. Furthermore, independent audits have not been carried out to verify corrective actions.

provide an explanation, rather than a brand pushing them. According to their official website Jiaxing Kanglong is a 2005 joint venture between International Textile Group and Hong Kong's NovelGroup. In 2011this was transferred entirely to the US company, which remains a large scale denim manufacturer in the Jiaxing Economic Development Zone.

⁵⁷ http://www.ipe.org.cn/pollution/com_detail.aspx?id=711049

⁵⁸ http://www.ipe.org.cn/pollution/com_detail.aspx?id=710930

- Some areas have yet to implement or fully implement the new standard. In regards to these areas, brands have no way of ascertaining whether or not a supplier's wastewater satisfies the requirements of the new standard, and even suppliers themselves are not clear on whether their wastewater discharge meets the requirements in the new standard.
- From January 1st, 2015, existing enterprises will have to implement the Phase II limit value requirements from the standard in the same way as newly built enterprises. When this time comes, the discharge requirements for a number of pollutant parameters will be made more stringent. For example, aniline and hexavalent chromium will be required to be at undetectable limits.

5.3 Some Brands have not responded, even when faced with Questions over Suspected Compliance Problems in their Supply Chains

Out of the brands that have responded negatively or have refused to respond, there is no shortage of high sounding promises on environmental protection. Furthermore, many of these companies are famous global brands much beloved by young people around the world. For example, Polo Ralph Lauren, Uniqlo, Tommy Hilfiger, Abercrombie & Fitch, Calvin Klein, and Youngor.⁵⁹

⁵⁹ Both Polo Ralph Lauren and Tommy Hilfiger were included as negative case studies in the Phase II GCA Textile Report. However, as of October 2013, no explanation from either company on their suspected suppliers with violation records had been received. Furthermore, since the implementation of the new standard more of their suspected suppliers now have violation records. For this reason we once again included them as negative case studies and hope that they will respond.

Case Study 1: Polo Ralph Lauren⁶⁰

The following table shows Ralph Lauren's environmental commitments, as disclosed on their official website, and communications between Ralph Lauren and the NGOs:

Environmental Commitment			
	Date of	Contents of	Brand
	Correspondence	Correspondence	Response
"The Company is committed to	March 22 nd , 2012	Phase I letter sent to	Still no
conducting its business in compliance		Polo alerting them to	response
with all applicable environmental and		the fact that a supplier	
workplace health and safety laws and		suspected of supplying	
regulations. The Company strives to		to Polo had compliance	
provide a safe and healthy work		issues.	
environment for employees and to	September 25 th ,	Phase II letter sent to	Still no
avoid adverse impact and injury to	2012	Polo once again	response
the environment and communities in		alerting them to the	
which it conducts its business.		fact that a supplier	
Achieving this goal is the		suspected of supplying	
responsibility of all employees,		to Polo had compliance	
officers and directors."61		issues.	

Figure 21 – Ralph Lauren's environmental commitments and how they have responded to enquiries made by the NGOs

As Polo had so far been unresponsive, we decided to further investigate, and found that the company claims to abide by all environmental regulations. However, there are a number of unanswered questions about pollution problems in their supply chain.

Publically available information shows that Siris Knitting Co., Ltd. and Zhonghe Group are suppliers to Polo Ralph Lauren, and these companies have environmental violation problems.

Suspected supplier

Siris Knitting Co., Ltd.62

⁶¹ Ralph Lauren, Code of Business Conduct and Ethics. <u>http://investor.ralphlauren.com/phoenix.zhtml?c=65933&p=irol-</u>

govhighlights

⁶⁰ Polo Ralph Lauren's official website states, "Ralph Lauren Corporation (NYSE: RL) is a leader in the design, marketing and distribution of premium lifestyle products in four categories: apparel, home, accessories and fragrances. For more than 45 years, Ralph Lauren's reputation and distinctive image have been consistently developed across an expanding number of products, brands and international markets." <u>http://investor.ralphlauren.com/phoenix.zhtml?c=65933&p=irol-irhome</u>

⁶² Siris's official website states that: "SIRIS knitting Co., Ltd (SIRIS) is located in Shaoxing, a famous historic and cultural city in

Siris's official website states that Ralph Lauren is one of the famous brands that it works with.⁶³ See screenshot below:



Figure 22 – Screenshot showing the relationship between Siris and Ralph Lauren

Our investigation found that Siris's subsidiary, Zhejiang Siris Printing and Dyeing co., Ltd., has violated the requirements of the new standard. For details please see:

Suspected Supplier	Date	Regulated Compound	Standard (all units in mg/L except pH and color)	Discharge Level (all units in mg/L except pH and color)	Any other violations?
		COD	200	838	
		Color	80	800	
Zhejiang Siris	2013 – 1 st	Aniline	1	4.7	No
Printing and	Quarter	SS	100	135	NO
Dyeing Co., Ltd. ⁶⁴		Ammonia Nitrogen	20	29.2	

China. SIRIS has a total asset of more than 600 million RMB and a staff team of more than 1800 employees. SIRIS has new been forged into an all-round and foreign-oriented enterprises integrated knitting, piece dyeing and garments manufacturing. Covering a total area of 320,000 square meters, SIRIS is one of the backbone enterprises equipped with the most advanced, most complete knitting and dyeing machines in China. And "SIRIS has passed ISO9001:2000 Quality System Authorization, ISO14000 Environment System Authorization, Oeko-Text Standard 100as well as Intertek Ecology Authorization. SIRIS will stick to its operational tenet of "Regarding the Clients as God, Creating Value for the Users", actively promote its brand strategy and provide edge-cutting products and services." http://www.siris.com.cn/en/page.asp?id=2

⁶³ http://www.siris.com.cn/pro3.asp?T=2&bigid=4&key=

⁶⁴ http://www.ipe.org.cn/pollution/com_detail.aspx?id=711340

	рН	6-9	9.6	
2013 – 2 nd	BOD	50	79.5	
	COD	200	496	No
Quarter	Color	80	320	
	Sulfides	1	1.29	

Figure 23 - Zhejiang Siris Printing and Dyeing Co., Ltd. subsidiaries' violation records

In addition to this supplier, Polo Ralph Lauren has a number of others with poor environmental records:

Тесогаз.					
Suspected Supplier	Date	Regulated Compound	Standard (all units in mg/L except pH and color)	Discharge Level (all units in mg/L except pH and color)	Other violations?
		BOD	50	91.5	
	2013 1 st	COD	200	362	
	Quarter ⁶⁵	Color	80	667	
		Aniline	1	1.96	
Zhejiang					
Qingfeng Textile Printing		BOD	50	114	2009 ⁶⁶ 2010 ⁶⁷
And Dyeing Co., Ltd.		Total Phosphorus	1.5	4.78	2011 ⁶⁸
	2013 2 nd	COD	200	448	
	Quarter	Color	80	333	
		Aniline	1	2.84	
		SS	100	134	
		Total Nitrogen	30	34.1	
Hangzhou Delicacy Textile	2013 1 st Quarter ⁶⁹	COD	200	333.67	2010 ⁷⁰

⁶⁵ http://www.ipe.org.cn/pollution/com_detail.aspx?id=710972

⁶⁶ http://www.ipe.org.cn/pollution/com_detail.aspx?id=648801

⁶⁷ http://www.ipe.org.cn/pollution/com_detail.aspx?id=659835

⁶⁸ http://www.ipe.org.cn/pollution/com_detail.aspx?id=686091

⁶⁹ http://www.ipe.org.cn/pollution/com_detail.aspx?id=710992

⁷⁰ http://www.ipe.org.cn/pollution/com_detail.aspx?id=659426

Suspected Supplier	Date	Regulated Compound	Standard (all units in mg/L except pH and color)	Discharge Level (all units in mg/L except pH and color)	Other violations?	
Co., Ltd.	2013 2 nd	COD	200	242		
	Quarter	Total Phosphorus	1.5	4.93		
Dongguan Quality Knitwear Limited			None		2010 ⁷¹	
Dongguan Elite Garment Manufacturing Co., Ltd.		None				
Ramatex Industrial (Suzhou) Co., Ltd.			None		2011 ⁷⁴ 2009 ⁷⁵ 2008 ⁷⁶	
Jiangsu Jingmeng Knitting Co., Ltd.			None		2008 ⁷⁷	
Chiao Kuang Group			None		2010 ⁷⁸	
Suzhou Henglan Textile Co., Ltd.			None		2011 ⁷⁹ 2010 ⁸⁰	

⁷¹ http://www.ipe.org.cn/pollution/com_detail.aspx?id=677442

 ⁷² http://www.ipe.org.cn/pollution/com_detail.aspx?id=677080
 ⁷³ http://www.ipe.org.cn/pollution/com_detail.aspx?id=611158

http://www.ipe.org.cn/pollution/com_detail.aspx?id=611135
 http://www.ipe.org.cn/pollution/com_detail.aspx?id=684125
 http://www.ipe.org.cn/pollution/com_detail.aspx?id=617587
 http://www.ipe.org.cn/pollution/com_detail.aspx?id=606305

⁷⁷ http://www.ipe.org.cn/pollution/com_detail.aspx?id=593324

 ⁷⁸ http://www.ipe.org.cn/pollution/com_detail.aspx?id=622540
 ⁷⁹ http://www.ipe.org.cn/pollution/com_detail.aspx?id=684056

⁸⁰ http://www.ipe.org.cn/pollution/com_detail.aspx?id=661378

			Standard (all	Discharge Level				
Suspected	Date	Regulated	units in mg/L	(all units in mg/L	Other			
Supplier		Compound	except pH and	except pH and	violations?			
			color)	color)				
Fujian Zhonghe	Fujian Zhonghe							
Textile Co., Ltd.	FO	For details please see Calvin Klein case study.						

Case Study 2: Uniqlo⁸¹

The following table shows Uniqlo's environmental commitments, as disclosed on their official website, and communications between Uniqlo and the NGOs:

Environmental Commitment		Communication I	Record
	Date of	Contents of	Brand Response
	Correspondence	Correspondence	
The company cares about minimizing	March 22 nd , 2012	GCA sent the Phase I	Received a response from Uniqlo
the environmental impact of its global		letter explaining that	stating that one of the suspected
operations. 1. We respect and uphold		during the investigation	suppliers was their supplier and
all environmental laws and regulations		some suppliers	that they had confirmed with
with respect to UNIQLO's business		suspected of supplying	them that corrective actions had
operations, and do business based on		to Uniqlo had breached	been carried out. Did not provide
established societal norms and		discharge standards.	details of the corrective actions.
common sense. 2. We increase	April 20 th , 2012	The GCA sent a letter	So far no response.
customer satisfaction by offering		to Uniqlo hoping that	
products and services that are safe		they could push	
and environmentally friendly. 3. We		suppliers to explain the	
monitor the potential environmental		reasons for their	
impact of UNIQLO's operations,		violation and disclose	
conserve energy and resources, and		any corrective actions	
reduce waste and CO ₂ emissions ⁸²		taken.	

Figure 25 – Uniqlo's environmental commitments and how they have responded to enquiries made by the NGOs

⁸¹ Their official website states that UNIQLO was the first company in Japan to establish an SPA (Specialty store retailer of Private label Apparel) model encompassing all stages of the business--from design and production to final sale. UNIQLO has around 70 partner factories, and roughly 70% of UNIQLO products are made in China.

http://www.fastretailing.com/eng/group/strategy/uniqlobusiness.html

⁸² Their official website states "The company cares about minimizing the environmental impact of its global operations. 1. We

respect and uphold all environmental laws and regulations with respect to UNIQLO's business operations, and do business

based on established societal norms and common sense. 2. We increase customer satisfaction by offering products and services

that are safe and environmentally friendly. 3. We monitor the potential environmental impact of UNIQLO's operations, conserve

energy and resources, and reduce waste and CO2 emissions......

http://www.fastretailing.com/eng/csr/environment/problem.html

The NGOs decided to look more closely at Uniqlo and found that there were a number of pollution problems in their supply chain.

Publically available information shows that Jimay Printing and Dyeing Co., Ltd. (hereafter referred to as Jimay), is a suspected supplier to Uniqlo. This supplier has a number of environmental violation problems.

Jimay's official website shows that well-known international and domestic brands that it works with include, Uniqlo, JC Penney, Guess, Gap, Esprit, DKNY, Target, M&S, Decathalon, Meters/Bonwe, ANTA and Yishion. Please see figure 26 below for details:



Figure 26 – Screenshot showing the connection between Hangzhou Jimay and Uniqlo

Further information shows that Jimay's other clients include Calvin Klein, Zara and Liz Claiborne.

After researching Jimay we found that they had a number of records for violating the new discharge standards. These can be seen in Figure 27 below:

Suspected Supplier	Date of Violation	Regulated Compound	Standard (all units in mg/L except pH and color)	Discharge Level (all units in mg/L except pH and color)	Other Violations
Hangzhou		рН	6-9	12.08	
Jimay Printing and Dyeing Co.,	2013 1 st Quarter	BOD	50	498	None
Ltd ⁸³	Qualter	COD	200	4350	

⁸³ http://www.ipe.org.cn/pollution/com_detail.aspx?id=710930

Suspected Supplier	Date of Violation	Regulated Compound	Standard (all units in mg/L except pH and color)	Discharge Level (all units in mg/L except pH and color)	Other Violations
		Color	80	1667	
		Aniline	1	5.44	
		SS	100	1040	
				-	
		рН	6-9	9.27	
		BOD	50	692	
	2013 2 nd	Total Phosphorus	1.5	2.16	
	Quarter	COD	200	4300	
	2	Aniline	1	10.1	
		SS	100	730	
		Total Nitrogen	30	202	

Figure 27 – Hangzhou Jimay's violation records

The figures in this table show how badly the enterprise breached discharge standards. In the 1st quarter of 2013, levels of COD and color breached the discharge standards by 21 and 20 times respectively, and in the second quarter, aniline was 10 times over the permitted level. The fact that levels of aniline were in breach of the permitted level is particularly noteworthy. According to the explanation on "Water quality determination of aniline compounds by gas colortography-mass spectrometry"⁸⁴ (For comments), "the toxicity of aniline is extremely high and can enter the body through the respiratory and digestive tracts, and can also be quickly absorbed by the skin. Aniline can cause harm to the body changing oxygen and hemoglobin to ferrihemoglobin, which can block off oxygen getting to the cells. Symptoms of chronic poisoning include nervous system problems and changes in the make-up of blood. Some forms of aniline can also be carcinogenic."

On-site investigation of Printing and Dyeing Enterprises

In response to the serious problems at Jimay regarding their non-compliance issues, in November 2013, the NGOs travelled to Hangzhou to conduct an on-site inspection of Jimay Printing and Dyeing's pollution problems. Resident from Meidong Village, which is situated to the north and west of the factory site, have stated that air and water emissions, as well as noise from the site, affects nearby residents to differing degrees.

• Air Emissions, Wastewater and Noise

A villager explained that during their production processes, Jimay Printing and Dyeing, often discharged large amounts of noxious smelling gases that meant the local resident don't dare open

⁸⁴ http://www.zhb.gov.cn/gkml/hbb/bgth/201007/W020100705539323851864.

their windows. They also said that at night they are sometimes woken by the terrible smells and also that, "It's really hard to put up with, really hard!"

Another resident stated that Jimay's chimney often discharges black colored smoke and the factory site often discharges a white sort of fluff, meaning that they don't dare air their bedding outside and their cropland and vegetable patches get covered in a layer of fluff too.

The residents stated that the factory also has wastewater and noise pollution problems.

• Residents have pointed out that pollution has impacted their cropland and health

With a look of frustration, one of the residents pointed to their blackened wheat crop and said, "We know that it's polluted and we shouldn't eat it but what choice do we have? What can we do?"

Residents stated that often vegetables will have a black colored dust and white colored fluff on them. When they see that their vegetables are contaminated, the residents are put in a difficult situation, and are in two minds whether to eat them or sell them. One resident stated that the villagers often try to sell the vegetables that they have grown, but residents from the town see their vegetables and won't buy them because they know that the village suffers from pollution from Jimei Printing and Dyeing. The villagers find it difficult to sell the vegetables so end up just taking them home to eat themselves. There are no immediate effects from eating the vegetables but there could be chronic poisoning, which very slowly harms the body, and only after symptoms appear and have been diagnosed do people realize.

Furthermore, residents have also said that there are many cases of people getting sick around the factory site.

On-site Investigation of the Centralized Wastewater Treatment Plant

Jimei Printing and Dyeing's wastewater all flows into the Xiaoshan Linjiang Wastewater Treatment Plant. In November 2013, during the on-site investigation, the NGOs heard the water coming out of the discharge outlet making a rumbling sound and the water was a blackish red color. Close up heat could be felt coming off the surface of the river, and the wastewater had a smell that stung the nostrils. The amount of wastewater being produced was enormous and bubbles that were forming as the wastewater discharged were flowing several kilometers. The color of the wastewater formed a very obvious dividing line in the Qiantang River which disappeared into the distance.

Close up to this kind of discharge site, an experienced researcher stated that their, "heart almost jumped out of their chest on seeing it!" For a picture of the site please see below:



Figure 28 - Xiaoshan Linjiang Wastewater Treatment Plant discharge outlet. Photo: Lvse Jiangnan



Close-up of the Xiaoshan Linjiang Wastewater Treatment Plant discharge outlet. Photo: Lvse Jiangnan

According to local fisherman, the discharge outlet belongs to the Xiaoshan Linjiang Wastewater Treatment Plant. In the past, fishing in the Qiantang River has been plentiful with each catch bringing in a large amount of fish. However, each catch is now very disappointing and sometimes no fish are caught at all. It is obvious that industrial wastewater discharge has damaged the environment and harmed fish stocks in the area.

In the 1st quarter of 2013, the concentration of pollutants like ammonia nitrogen, total nitrogen,

and aniline in the wastewater discharged by the Xiaoshan Linjiang Wastewater Treatment Plant were in breach of the new discharge standards. At the same time, between April and November 2012, monitoring results showing the concentration of aniline in the influent flowing into the Xiaoshan Linjiang Wastewater Treatment plant were around 5mg/L, "indicating that enterprises are using banned azo dyes."⁸⁵

It is understood that under certain conditions, some azo dyes can break down into their original state of more than 20 different carcinogenic aromatic amines. If this type of dye comes into close contact with humans for long periods its harmful components can be absorbed by the skin and spread through the body. They can then mix with substances produced by normal metabolic processes in the body and break down to their original state. Under special circumstances they can break down to form more than 20 different types of carcinogenic aromatic amines, which can form carcinogenic aromatic amine compounds. Through activating and changing DNA in the human body these can cause pathological changes and malignant tumors, which can lead to terrible illnesses such as bladder cancer, cancer of the ureter, and cancer of the renal pelvis. In addition to harming human health, the production of these "banned dyes" also produces large quantities of wastewater which can seriously pollute the environment.

Other Suspected Suppliers

Pacific Panyu is also a supplier to Uniqlo and has several violation records.^{86 87 88}

Hangzhou Delicacy Textile Co., Ltd. - (Please see Polo Ralph Lauren case study)

⁸⁵ http://www.cien.com.cn/html/Home/report/77258-1.htm

⁸⁶ http://www.ipe.org.cn/pollution/com_detail.aspx?id=604852

⁸⁷ http://www.ipe.org.cn/pollution/com_detail.aspx?id=614545

⁸⁸ http://www.ipe.org.cn/pollution/com_detail.aspx?id=715956

Case Study 3: Youngor⁸⁹

The following table shows Youngor's environmental commitments, as disclosed on their official website, and communications between Youngor and the NGOs:

Environmental Commitment		Communication Record	
	Date of	Contents of	Brand
	Correspondence	Correspondence	Response
The clean production concept is	March 22 nd , 2013	Phase I letter to	Still no response
playing an increasingly		Youngor alerting them	
important role in Youngor's		to the fact that a	
cost-control. Youngor's		supplier suspected of	
management is now fully aware		supplying to them had	
of the importance of		compliance issues.	
environmentally friendly	September 25 th ,	Phase II letter sent to	As of November
production techniques. ⁹⁰	2012	Youngor once again	6 th , 2013 there
		alerting them to the	was still no
		fact that a supplier	response.
		suspected of supplying	
		to them had	
		compliance issues.	

Figure 30 - Youngor's environmental commitments and how they have responded to enquiries made by the NGOs

Further investigations into Youngor found that many pollution problems existed in their supply chain.

Publically available information shows that Shengzhou Shengtai Yarn-dyed Technology Co., Ltd. is one of Youngor's subsidiaries, and that it has a number of environmental violation problems. For more details please see figure 31 below. Youngor is slightly different to many of those textile brands that outsource all of their production in that they also manufacture textile products. Supervision information shows that in 2013, Youngor also violated discharge standards on a number of occasions.

⁸⁹ http://www.youngor.com/business.do?action=classinfo&pid=200811190950271540&cid=200811191014466357

⁹⁰ <u>http://en.youngor.com/responsibility.do?action=display&cid=200811190221474000</u>

Subsidiary	Date of Violation	Regulated Compound	Standard (all units in mg/L except pH and color)	Discharge Level (all units in mg/L except pH and color)	Other Violations?
Shengzhou Shengtai	2013 1 st Quarter	COD	200	353	None
Yarn-dyed Technology Co., Ltd. ⁹¹	2013 2 nd Quarter	COD	200	278	None
Youngor Sunrise Textile and Dyeing Co., Ltd. ⁹²			-	pring platform showe	-

Figure 31 – Violation records for Youngor's subsidiaries

In addition to this company, Nature Group is also suspected of supplying to Youngor and also has a number of environmental violation problems.

Suspected Supplier:

Nature Holding Group⁹³

Nature Holding Group's official website shows that one of its subsidiaries, Nature Texline Co., Ltd., works with Youngor. Please see screenshot below:⁹⁴

⁹¹ http://www.ipe.org.cn/pollution/com_detail.aspx?id=713344

⁹² http://www.ipe.org.cn/pollution/com_detail.aspx?id=724275

⁹³ http://www.nature-group.com/About.aspx?Sid=13

⁹⁴ http://www.nature-group.com/Industry.aspx?Sid=5

集团产业	
大自然产业	杭州大自然轻纺有限公司是一家专业生产各类化纤、棉、麻、毛面料的大型织造企业,座落于萧山经济 技术开发区东部工业园区内,占地面积13万平米,标准厂房9万平米,总投资5亿多元,在职员工2000多
纺织印染	人。公司成立于1996年,在历年的技改投入中,先后引进意大利产喷气织机630多台,形成年产高档西服面料 及混纺织物4000多万米的生产能力。
国际贸易	公司与多所大学及科研机构联合成立大自然科研所,以研发中心为依托,不断提高产品技术含重,先后
酒店连锁	与雅戈尔、杉杉、红豆、萝森等知名品牌建立了长期合作伙伴关系,产品远销美国、西欧、东南亚等发 达国
房产开发	家,企业规模和经济效益条列华东地区前列。公司历年被评为"AAA级信用企业","全国工商联上 规模民营企业","中国民营纺织企业五十强","浙江省重点私营企业","浙江省杭州市重点工业企业",区
生物化学	"萧山区百强企业"等。公司创业以来,始终邋循"以人为本、科学管理、开拓创新、追求卓越"的经营宗 旨,以创造优质产品,优良服务,优惠价格为经营理念,发挥品牌战略,以诚信招揽新老客户。公司竭诚欢 迎广大用户前来考察洽谈、技术咨询及合作事宜。相信我们会有很好的合作前景!
	尔尔·杭州大自然科纺染 § 在股公司

Figure 32 – Screenshot showing connection between Nature Holding Group and Youngor

We discovered that Nature Texline Co., Ltd has a number of violation records in the IPE database. For details please see figure 33 below:

Subsidiary	Date	Regulated	Standard (all units	Discharge Level (all	Other Violations
		Compound	in mg/L except pH	units in mg/L except	
			and color)	pH and color)	
Nature Texline	2013 1 st	BOD	50	130	2009 ⁹⁶
Co., Ltd.	Quarter ⁹⁵				2007 ⁹⁷
		COD	200	346	2005 ⁹⁸
		Color	80	2167	
	2013 2 nd	рН	6-9	9.14	
	Quarter	BOD	50	286	
		Total	1.5	4.81	
		Phosphorus			
		COD	200	1040	
		Color	80	500	
		SS	100	660	

⁹⁵ http://www.ipe.org.cn/pollution/com_detail.aspx?id=710607

⁹⁶ http://www.ipe.org.cn/pollution/com_detail.aspx?id=656938

⁹⁷ http://www.ipe.org.cn/pollution/com_detail.aspx?id=576664

⁹⁸ http://www.ipe.org.cn/pollution/com_detail.aspx?id=573489

Figure 33 – Nature holding Group's subsidiary Nature Texline Co., Ltd's violation record

Company Name	Date of Violation	Regulated Compound	Standard (all units in mg/L except pH	Discharge Level (all units in mg/L except	Other Violations	
	VIOIATION	compound	and color)	pH and color)		
Zhejiang	2013 1 st Quarter ⁹⁹	BOD	50	91.5	2011 ¹⁰⁰ 2010 ¹⁰¹	
Qingfeng	Quarter	COD	200	362	2010 ⁻⁰² 2009 ¹⁰²	
		Color	80	667		
		Aniline	1	1.96		
			_			
	2013 2 nd	BOD	50	114		
	Quarter	Total	1.5	4.78		
		Phosphorus				
		COD	200	448		
		Color	80	333		
		Aniline	1	2.84		
Yiyuan Woyuan	None				2009 ¹⁰³	
Textile Co., Ltd.						
Wuxi Wool	None				2011 ¹⁰⁴	
Spinning and					2010 ¹⁰⁵	
Dyeing co., Ltd.					2009 ¹⁰⁶	
					2008107	
Zhejiang	Several subsid	Several subsidiary companies have violated the new standard				
Hangmin Co.,						
Ltd.						
Fujian Zhonghe	See Calvin Kle	in case study				
Co., Ltd.						

Other Suspected Suppliers

Figure 34 – Youngor's other suppliers with violation records

⁹⁹ http://www.ipe.org.cn/pollution/com_detail.aspx?id=710972

¹⁰⁰ http://www.ipe.org.cn/pollution/com_detail.aspx?id=686091

¹⁰¹ http://www.ipe.org.cn/pollution/com_detail.aspx?id=659835

¹⁰² http://www.ipe.org.cn/pollution/com_detail.aspx?id=648801

¹⁰³ http://www.ipe.org.cn/pollution/com_detail.aspx?id=609535

¹⁰⁴ http://www.ipe.org.cn/pollution/com_detail.aspx?id=683016

¹⁰⁵ http://www.ipe.org.cn/pollution/com_detail.aspx?id=657527

¹⁰⁶ http://www.ipe.org.cn/pollution/com_detail.aspx?id=646330

¹⁰⁷ http://www.ipe.org.cn/pollution/com_detail.aspx?id=605614

Case Study 4: Tommy Hilfiger¹⁰⁸

According to the official website of the world's largest apparel company PVH, Tommy Hilfiger is one of its subsidiaries and was bought by PVH in 2010.¹⁰⁹

The following table shows Tommy Hilfiger's environmental commitments, as disclosed on their official website, and communications between Tommy Hilfiger and the NGOs:

Environmental Commitment		Communication Record	
	Date of Correspondence	Contents of	Brand
	•	Correspondence	Response
As one of the world's leading	March 22 nd , 2012	The GCA sent the	No response
premium lifestyle brands,		Phase I letter to Tommy	
Tommy Hilfiger delivers superior		alerting them to the	
styling, quality and value to		fact that a supplier	
consumers worldwide. The		suspected of supplying	
brand celebrates the essence of		to Tommy had	
Classic American Cool and		compliance issues.	
provides a refreshing twist to	September 25 th ,	The GCA sent the	No response
the preppy fashion genre. Since	2012	Phase II letter to	
its debut in 1985, the Tommy		Tommy once again	
Hilfiger Group has become a		alerting them to the	
US\$ 4.6 billion apparel and retail		fact that a supplier	
company by offering consumers		suspected of supplying	
a breadth of beautifully		to Tommy had	
designed, high quality products		compliance issues.	
including men's, women's and	September 25 th ,		Received email
children's apparel, sportswear,	2013		from PVH
denim, and a range of licensed			stating they
products such as accessories,			would like to
fragrances and home			meet. The two
furnishings.			parties then
			agreed to meet
			for a face to
			face meeting.
	October 16 th ,	PVH and the GCA met.	
	2013	PVH stated that the	
		same CSR standards	
		are used for both CK	

¹⁰⁸ http://global.tommy.com/int/en/About/overview

¹⁰⁹ http://www.pvh.com/

Γ		
	and Tommy. PVH stated	
	that they were	
	establishing a supply	
	chain environmental	
	management team to	
	oversee supply chain.	
October 17 th ,	GCA sent an email to	As of
2013	PVH with previous	November
	textile reports and	25 th , no
	brand assessment	response had
	table.	been received
		from PVH.

Figure 35 – Tommy Hilfiger's environmental commitments and how they have responded to enquiries made by the NGOs

The NGOs conducted further research into Tommy Hilfiger and found that there were many pollution problems in their supply chain. Publically available information shows that Zhejiang Zhongfeng is their supplier and it has a number of environmental violation problems.

Suspected Suppliers

Zhejiang Zhongfang Holding Group Ltd.¹¹⁰

The Zhejiang Zhongfang Website states that Tommy Hilfiger is one of the brands that they work with.¹¹¹ Please see the screenshot below:

¹¹⁰ http://www.ztex.c 无 bout/?1.html

¹¹¹ http://www.ztex.cn/about/?45.html




Figure 36 – Screenshot showing connection between Zhejiang Zhongfang and Tommy Hilfiger

The screenshot above shows that Zhejiang Zhongfang Holding Group works with well-known brands such as Calvin Klein, Esprit, Elle, H&M, Walmart, Next, G2000, J.C. Penney and M&S.

We found that Zhejiang Zhongfang and its subsidiaries have a number of records in the IPE database:

Suspected Supplier	Date of Violation	Regulated Compound	Standard (all units in mg/L except pH and color)	Discharge Level (all units in mg/L except pH and color)	Other violations
Zhejiang		BOD	50	146	
Zhongfang Holding	2013 1 st Quarter ¹¹²	COD	200	371	None
Group	Quarter	Color	80	333	

¹¹² http://www.ipe.org.cn/pollution/com_detail.aspx?id=710982

Suspected Supplier	Date of Violation	Regulated Compound	Standard (all units in mg/L except pH and color)	Discharge Level (all units in mg/L except pH and color)	Other violations
		Aniline	1	1.76	
		BOD	50	117	
	2013 2 nd	Total Phosphorus	1.5	2.46	
	Quarter	COD	200	549	
		Color	80	500	
		SS	100	840	
				-	
	2013 1 st	BOD	50	87.9	
Zhejiang New	Quarter ¹¹³	COD	200	297	2011114
Ztex Industrial					2010 ¹¹⁵
Co., Ltd.		BOD	50	95.6	2009 ¹¹⁶
	2013 2 nd Quarter	COD	200	623	
		SS	100	164	
Hangzhou Xiaoshan Ztex					2009 ¹¹⁷
Textile Co., Ltd.					2009 ¹¹⁷ 2004 ¹¹⁸

Figure 37 – Zhejiang Zhongfang's environmental violation records

¹¹³ http://www.ipe.org.cn/pollution/com_detail.aspx?id=710978

¹¹⁴ http://www.ipe.org.cn/pollution/com_detail.aspx?id=686094

¹¹⁵ http://www.ipe.org.cn/pollution/com_detail.aspx?id=669852

¹¹⁶ http://www.ipe.org.cn/pollution/com_detail.aspx?id=656964

¹¹⁷ http://www.ipe.org.cn/pollution/com_detail.aspx?id=656947

¹¹⁸ http://www.ipe.org.cn/pollution/com_detail.aspx?id=593112

Other Suspected Suppliers:

Suspected Supplier	Date of Violation	Regulated Compound	Standard (all units mg/L except pH and color)	Discharge Level (all units mg/L except pH and color)	Other Violations
		COD	200	344	
Yongxin Textile Printing and Dyeing Co.,	2013 1 st Quarter ¹¹⁹	Ammonia Nitrogen	20	39.2	2012 ¹²⁰ 2010 ¹²¹
Ltd.	Quarter	Total Nitrogen	30	50	2010
Guangzhou Kam Hing Textile Dyeing Co., Ltd. (a subsidiary of Kam Hing International Holdings Ltd.)	N/A				2011 ¹²² 2010 ¹²³ 2007 ¹²⁴
					2012 ¹²⁶
Fountain Set					2010 ¹²⁷
(Holdings) Ltd. ¹²⁵			N/A		2009 ¹²⁸
				2008 ¹²⁹	
Zhejiang Siris Printing and Dyeing Co., Ltd. (See Ralph Lauren case study)					
Pacific Panyu (see Uniqlo case study)					
Jiangsu Jingmeng Knitting Co., Ltd. (See Polo Ralph Lauren Case study)					

Figure 38 – Other suspected suppliers to Tommy Hilfiger and their environmental violation records

- ¹¹⁹ http://www.ipe.org.cn/pollution/com_detail.aspx?id=711113
- ¹²⁰ http://www.ipe.org.cn/pollution/com_detail.aspx?id=693505
- ¹²¹ http://www.ipe.org.cn/pollution/com_detail.aspx?id=642373
- 122 http://www.ipe.org.cn/pollution/com_detail.aspx?id=700603
- 123 http://www.ipe.org.cn/pollution/com_detail.aspx?id=656040
- ¹²⁴ http://www.ipe.org.cn/pollution/com_detail.aspx?id=677481
- ¹²⁵ Yancheng Fountain Set and Dongguan Shatin Lake Side Textiles Printing & Dyeing Co., Ltd. are subsidiaries of Fountain Set Holding
- ¹²⁶ http://www.ipe.org.cn/pollution/com_detail.aspx?id=705951
- 127 http://www.ipe.org.cn/pollution/com_detail.aspx?id=656048
- 128 http://www.ipe.org.cn/pollution/com_detail.aspx?id=621509
- 129 http://www.ipe.org.cn/pollution/com_detail.aspx?id=609107

Case Study 5: Abercrombie & Fitch¹³⁰

The following table shows Abercrombie and Fitch's environmental commitments, as disclosed on their official website, and communications between Abercrombie and the NGOs:

Environmental Commitment		Communication Record	
	Date of	Contents of	Brand Response
	Correspon	Correspondence	
	dence		
We recognize the importance of environmental	March	The GCA sent the Phase I	No response
stewardship, and we are committed to	22 nd , 2013	letter to A&F alerting them	
understanding the constantly evolving impact that		to the fact that a supplier	
our business and operations have on the		suspected of supplying to	
communities where we make and sell our		A&F had compliance issues.	
products. Through analysis, we intend to develop	September	The GCA sent the Phase II	No response
and implement practices, which reduce our	25 th , 2012	letter to A&F once again	
environmental footprint while promoting long-		alerting them to the fact	
term, sustainable partnerships throughout the		that a supplier suspected of	
world. We don't always have direct control over		supplying to A&F had	
the manufacturing or logistics supply chain, but we		compliance issues.	
can and have made improvements to those			
operations. We are committed to advancing our			
environmental initiatives by increasing education			
and awareness throughout our partnership base.			
We are committed to reducing our greenhouse gas			
emissions and to advocating for greater attention			
to environmental stewardship with all the			
companies who we work with. ¹³¹			

Figure 39 – Abercrombie & Fitch's environmental commitments and how they have responded to enquiries made by the NGOs

After further research into A&F we found that there were a number of other environmental problems in their supply chain.

There is publically available information that shows that High Fashion Group is a supplier to A&F, and the company has a number of environmental violation problems.

Suspected Supplier

¹³⁰ For Abercrombie's official Weibo see: http://e.weibo.com/abercrombieny?type=0

¹³¹ http://www.anfcares.org/sustainability/environment/commitment.jsp

High Fashion International Limited

High Fashion International Limited is globally recognized producer of silk textile products. On their official website they state that brands like Columbia, JC Penney, Mango, Next, Zara, Target, Muji, Polo, Marks and Spencer, DKNY, Calvin Klein, Armani Jeans and Liz Claiborne are their customers.¹³²

High Fashion International includes High Fashion (China) Co., Ltd. as one of its subsidiaries. The company structure can be seen below:

達利集團	网内心作品,英国力公司,美国力公司,该加力公司。	·★₩ English 搜索
Strive to be the Wo 成為世界第一約	rld's No.1 Silk Enterprise 条網企業	
<u>栏目导航</u> >>>> ▼公司简介	组织架构	集团总公司 > 组织架构
公司简介 集团使命 公司文化	架构图	
 ■ 组织架构	达利国际集团有限公司	
生产能力 主要客户 主要荣誉	海外分公司	
>产品介绍	达利丝绸(浙江)有限公司 达利(中国)有限公司 达利(中国)印染中心杭州	意大利
 > 设计研发 > 新闻活动 	达利富丝绷染整有限公司 达利(中国)服装中心 达利(中国)服装中心 比利(中国)服装中心 特徴中心 新売达利盛的装有限公司	I. High Fashion Europa S.r.I.
》投资者关系	苏州达燕制衣有限公司	

Figure 40 – Organizational structure of High Fashion Group

The High Fashion (China) Co., Ltd. website lists A&F, Lacoste, Ralph Lauren, G-Star, Max Mara as their clients. See below for details:

¹³² http://www.highfashion.com.hk/index.asp?id=62

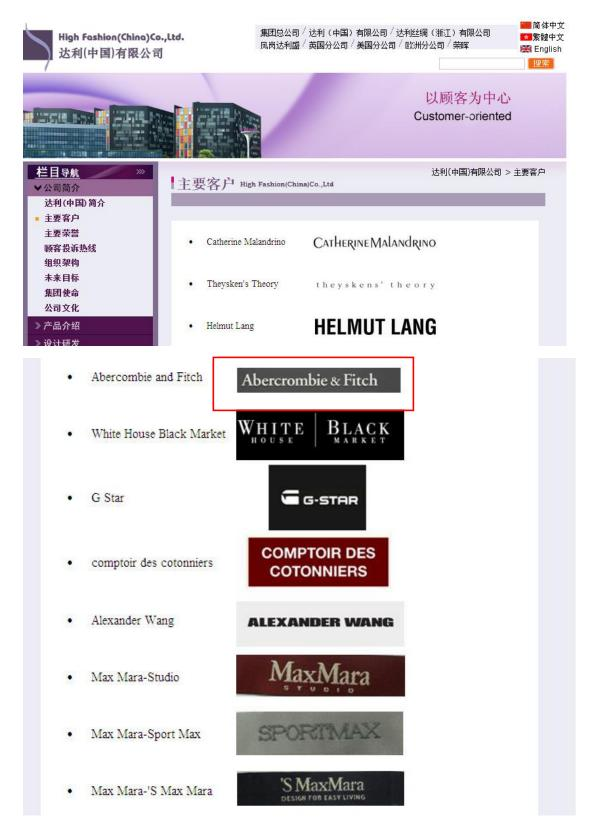


Figure 41 – Screenshot showing connection between High Fashion (China) Co., Ltd. and A&F

Through further research we found that High Fashion International Limited and its subsidiaries had violation records on the IPE website. For more details please see:

Suspected Supplier	Date of Violation	Regulated Compound	Standard (all units mg/L except pH and color)	Discharge Level (all units mg/L except pH and color)	Other Violations
	2013 1 st	COD	200	212	
High Fashion	Quarter ¹³³	Ammonia Nitrogen	20	27.9	2009 ¹³⁴
(China) Co., Ltd.					
	2013 2 nd Quarter	COD	200	239	
	Fount	ain Set Group (see	e Tommy Hilfiger cas	se study)	
Hangzhou Dalifu Silk Finishing Co., Ltd.	N/A			2009 ¹³⁵	
Hangzhou Xihu Dali Industry Co., Ltd.	N/A			2005 ¹³⁶	

Figure 42 – High Fashion Group and its subsidiaries' environmental violation records

Other Suspected Suppliers

Zhongshan Huadu Garment Co., Ltd. 137 138 139 140

¹³³ http://www.ipe.org.cn/pollution/com_detail.aspx?id=710603

http://www.ipe.org.cn/pollution/com_detail.aspx?id=710005
 http://www.ipe.org.cn/pollution/com_detail.aspx?id=656960
 http://www.ipe.org.cn/pollution/com_detail.aspx?id=649012
 http://www.ipe.org.cn/pollution/com_detail.aspx?id=573549

¹³⁷ http://www.ipe.org.cn/pollution/com_detail.aspx?id=598463

http://www.ipe.org.cn/pollution/com_detail.aspx?id=619543
 http://www.ipe.org.cn/pollution/com_detail.aspx?id=618543
 http://www.ipe.org.cn/pollution/com_detail.aspx?id=614873

¹⁴⁰ http://www.ipe.org.cn/pollution/com_detail.aspx?id=694446

Case Study 6: Calvin Klein¹⁴¹

According to the official website of the world's largest apparel company PVH,¹⁴² Calvin Klein is one of its subsidiaries and was bought by PVH in 2010.

The following table shows PVH's environmental commitments, as disclosed on their official website, and communications between them and the NGOs:

Environmental Commitment	Communication Record			
	Date of	Contents of	Brand	
	Correspondence	Correspondence	Response	
At PVH Corp., we recognize that	March 22 nd , 2012	Phase I letter to them	No response	
the protection of our planet's		alerting them to the		
natural resources is one of the		fact that a supplier		
most important issues facing the		suspected of supplying		
world today. We are committed to		to them had		
incorporating environmentally		compliance issues.		
responsible practices into all of	September 25 th ,	Phase II letter sent	No response	
our business activities and, over	2012	which once again		
time, achieving environmental		alerted them to the		
leadership in our industry"We		fact that a supplier		
recognize that our supply chain		suspected of supplying		
processes impact the		to them had		
environment. While we do not		compliance issues.		
have direct control over our	September 25 th ,	PVH sent an email	The two	
suppliers, vendors and service	2013	hoping to contact IPE.	parties then	
providers, we:			agreed to meet	
			for a face to	
 Require our suppliers and 			face meeting.	
vendors to comply with applicable	October 16 th ,	PVH and the GCA met.		
environmental laws in their	2013	PVH stated that the		
countries ¹⁴³		same CSR standards		
		are used for both CK		
		and Tommy. PVH stated		
		that they were		
		establishing a supply		
		chain environmental		
		management team to		

¹⁴¹ http://explore.calvinklein.com/zh_CN/corporate

¹⁴² http://explore.calvinklein.com/zh_CN/corporate

¹⁴³ http://www.pvh.com/pdf/corporate_responsibility_environmental_policy.pdf

	oversee supply chain.	
October 17 th ,	GCA sent an email to	As of
2013	PVH with previous	November
	textile reports and	25 th , no
	brand assessment	response had
	table.	been received
		from PVH.

Figure 43 - PVH's environmental commitments and how they have responded to enquiries made by the NGOs

After further investigations into Calvin Klein a number of other pollution problems were found in their supply chain.

Publically available information shows that Zhonghe Group and Conedenim (Jia Xing) Ltd. are suppliers to Calvin Klein.

Suspected Suppliers:

Fujian Zhonghe Group Co., Ltd.¹⁴⁴

Zhonghe's official website states that Calvin Klein is one of its global customers. For details please see:




Figure 44 – Screenshot showing connection between Zhonghe and Calvin Klein

Other information on Zhonghe's official website shows that Giorgio Armani, Gap, Polo, Esprit, Target, Nautica, and Tommy Hilfiger are all international customers, and domestic customers include Septwolves, Youngor and Yishion.

We also discovered that a number of Zhonghe's subsidiaries had violation records on the IPE database:

¹⁴⁴ For more information see Zhonghe's official website: <u>http://www.zhonghe.com/2008/</u>

Xiamen Hualun Printing & Dyeing (6 Records)

2013 – The company was included in a 2nd quarter list of violating companies given fines because concentrations of pollutants measured at its final discharge outlet were all in breach of the national discharge standards. Monitoring data from key state controlled pollution sources for the 2nd quarter of 2013 showed that BOD, as measured at their final discharge outlet, was 101mg/L, which was in breach of the standard limit value of 50mg/L. The 3rd quarter Fujian key state monitored pollution source monitoring results showed that the concentration of total nitrogen was 36.2mg/L, which was in breach of the standard limit value of 30mg/L.¹⁴⁵

2010 – The company was included in Xiamen's 2010, 1st quarter list of companies fined for having some kind of environmental violation because pollutant discharge concentrations were in breach of national and local discharge standards.¹⁴⁶

2009 – Because their wastewater discharge concentrations were in breach of national and local standards, the company's name was included in Xiamen's 2013, 3rd quarter list of companies fined for having some kind of environmental violation.¹⁴⁷

2008 – Residents living near the factory complained that the company's wastewater treatment plant was causing a terrible smell. The Xiamen EPB issued a correction notice from March 2007 but the issue was not resolved.¹⁴⁸

2006 – Listed as one of 27 companies with significant hidden environmental risks. These risks were that wastewater treatment facilities had not been constructed, and main pollutants were breaching discharge standards. Xiamen EPB proposed a municipal administration order stating that the factory should construct wastewater treatment facilities before the end of August 2006, and make sure that wastewater discharge meets all the necessary standards.¹⁴⁹

2005 – A report in Dongnan Kuaibao titled "Xiamen Hualun Printing and Dyeing breached discharge standards" showed that:

"Jet black printing and dyeing wastewater from the factory flows continuously from the discharge outlet with a terrible stench emanating from the dark colored water. Within a few dozen meters of the water people find it uncomfortable to stand close by. Next to the discharge outlet, even though several million RMB have been spent, the wastewater treatment equipment that has never been used lies discarded. We joined the environmental protection special action No. 8 Propaganda Group on the tour and what we saw at Hualun Printing and Dyeing Co., Ltd in the Jimei industrial park shocked everyone in the group."

¹⁴⁵ http://www.ipe.org.cn/pollution/com_detail.aspx?id=715405

¹⁴⁶ http://www.ipe.org.cn/pollution/com_detail.aspx?id=613723

¹⁴⁷ http://www.ipe.org.cn/pollution/com_detail.aspx?id=608906

¹⁴⁸ http://www.ipe.org.cn/pollution/com_detail.aspx?id=629301

¹⁴⁹ http://www.ipe.org.cn/pollution/com_detail.aspx?id=610068

"Xiamen Hualun Printing and Dyeing Co., Ltd was founded in 1985 and has been described as one of Xiamen's leading printing and dyeing enterprises. However, in 2002, this enterprise was ordered to take corrective actions within a specific time frame; however, at the end of the deadline, they had still not completed them. They were then listed as a company under supervision for 2003, 2004 and 2005 and were ordered to complete rectifications by the end of the year."

"When Hualun Printing and Dyeing's factory is like this, the wastewater is not treated at all before being discharged, which puts a huge amount of pressure on the wastewater treatment plant, and adds to the burden on the municipal wastewater treatment plant."

"An expert stated that the company had been under supervision for three years in a row, but at the end had still not done anything. There was only one company in the whole province like this, and that was Xiamen Hualun Printing and Dyeing. The problem actually lay in the fact that the company executives had a lack of environmental protection knowledge."

Fujian Zhonghe Group

2007 – Listed as a company that had breached discharge standards. The monitoring results showed that wastewater, air emissions and noise levels all breached standards.¹⁵⁰

Other suspected suppliers:

Zhejiang Siris (please see Polo Ralph Lauren Case Study)

Zhejiang Zhongfang (please see Tommy Hilfiger case study)

Hangzhou Delicacy Textile Co., Ltd. (please see Polo Ralph Lauren case study)

6. Brand Responsibility Once Again Under Investigation

The new standard (GB 4287 - 2012) comes at a time when the China's environmental carrying capacity is under threat, more stringent "end of pipe" pollutant discharge standards have been brought in. The development and implementation of these standards has once again led to discussion around environmental responsibility in the supply chains of major apparel brands.

We feel that for those brands that obtain a large portion of their profits from apparel sales, the responsibility for control and supervision of the legal compliance of suppliers in their supply chain, as well as the improvement of their environmental management, cannot be shifted away from the brand.

¹⁵⁰ <u>http://www.ipe.org.cn/pollution/com_detail.aspx?id=629454</u>

6.1 Apparel Brands and their Responsibility to be in Compliance

1. The implementation of the new standard has put the environmental responsibility of brands to the test.

In our previous reports we discussed the fact that global procurement, and layers of outsourced manufacturing for textile products, has meant that environmental management of supply chains must be an essential part of an apparel brands environmental responsibility.

In the case studies in this report we have seen a number of brands make public commitments to legal environmental compliance within their supply chains. These apparel brands should therefore determine which processes during the manufacturing of their products produces the greatest environmental risk, and rank them according to this risk. When establishing a business relationship and completing purchases, for those products and suppliers that have a high environmental risk, their product and suppliers' environmental compliance must be a precondition for business.

After the new standard was implemented, the biggest polluting sectors of the textile industry, the printing, dyeing and finishing sectors, showed up as having widespread violations of discharge standards. This once again shows that public commitments made by brands cannot in reality ensure that their suppliers' environmental performance is in compliance with all laws and regulations.

In other words, the implementation of this new standard is a test of whether or not brands are really living up to the responsibilities that they laid out in their commitments to environmental compliance.

2. Passive brands have not established a mechanism for identifying risks in their supply chains.

Progress in environmental information disclosure in China means that apparel brands can now carry out screening to identify non-compliance issues within their supply chains. In the five provinces of Zhejiang, Jiangsu, Guangdong, Fujian, and Shandong, where much of the textile industry is located, good progress has been made in regards to environmental information disclosure. There have been particular breakthroughs with quarterly reports on key state monitored enterprises, and also the real time disclosure of online monitoring data.

More details on information disclosure in the five provinces:

Province	Publish Quarterly Reports on Key State	Real-time Disclosure of On-line
	Monitored Enterprises	Monitoring Data
Zhejiang	Yes	Yes
Jiangsu	Yes	No
Guangdong	Yes (Only local and municipal)	No
Fujian	Yes	Yes
Shandong	Yes	Yes

Quarterly reports on key state monitored enterprises cover a number of different pollutants, and especially those pollutants, such as aniline and color, that are particular to the textile dyeing and finishing industries. Furthermore, monitoring by the EPB is authoritative.

The real-time disclosure of online monitoring data helps us to immediately understand the basic pollutant discharge from an enterprise, increasing the representativeness of information available, and in the long term, also increases the amount of data available.

As of November 2013, amongst the 48 textile and apparel brands investigated, 18 of them, or 37.5%, already make use of locally disclosed environmental information to investigate their supply chains.

Some of these brands have started using the search mechanism to look into the depths of their supply chains. It can be said that these brands have reached a key moment in understanding environmental risks within their supply chain.

What's surprising is that there are still over 30 brands that cannot publically confirm that they have established a search mechanism to help them pro-actively identify environmental violations in their supply chains. This negative behavior by these brands violates their responsibilities to the environment, and is contrary to the pledges that they have made to consumers. At the same time, this behavior also violates the principle of fair competition based on legal compliance.

Their purchasing practices could push more suppliers to lower their environmental standards in order to win orders. From the Polo Ralph Lauren, Uniqlo, Tommy Hilfiger, Youngor, ANTA and Calvin Klein case studies mentioned in the report we can see that this kind of behavior can harm the environment, and furthermore, the complex pollutants in dyeing and finishing wastewater can have a hidden impacts on nearby communities, and even on public health.

As the new national standard is formulated and implemented, responsible brands should not continue to purchase from those suppliers that breach discharge standards on a long term basis. We suggest that those brands that have so far ignored violations in their supply chains should look to leading brands for guidance, and immediately establish a search mechanism to identify risks within their supply chain. As leading apparel brands and retailers have strengthened their supply chain management requirements, the Institute of Public and Environmental Affairs, and the

Natural Resources Defense Council (NRDC), have developed a tool for conducting searches of supplier violation records. This tool can help international brands better understand the environmental performance of their Chinese suppliers and promote the implementation of responsible procurement practices. For details please see appendix 2.

3. Pro-active brands need to push suppliers in their supply chain to correct violation problems

From the CITI evaluations we can see that a number of brands have already established a screening mechanism and have identified suppliers with violation records. However, just understanding what problems exist is not enough.

From the perspective of brand's supply chain environmental management, we explored a number of different strategies. We split the actions taken by brands after they had discovered a problem within their supply chain into five categories: A, B, C, D and E. The following table shows that each category of action has a different force on the elimination of environmental impacts. Different levels of action on improving supply chain management generates a different impact which creates a big difference in their environmental management performance.

Brand	Actions taken after problems identified	Improvement in environmental management	Elimination of environmental impact	Supply Chain environmental management score
Α	No action	No impact	No impact	0
В	Make a formal written commitment to push suppliers to carry out corrective actions and push a small number of suppliers to make public statements	Promotes a small number of suppliers to tentatively get a sense of corporate environmental responsibility	Limited Impact	3
с	Pushed some suppliers to carry out corrective actions and provide fairly complete written explanations	Helped some suppliers recognize the importance of improving their own environmental management systems	Reduces some environmental impact but difficult to confirm	6
D	Main problem suppliers all provide a corrective action explanation and a number of them go through 3 rd party audits with public supervision	Promote the ability of main problem suppliers to be able to respond to stakeholder concerns	Reduces some environmental impact and can be confirmed	9
E	All problem suppliers carry out third party audits and explain progress with	Pushes main problem suppliers to effectively understand their	Can confirm an effective reduction	12

Brand	Actions taken after problems identified	Improvement in environmental management	Elimination of environmental impact	Supply Chain environmental management score
	stakeholders	environmental risks, carry out corrective actions, and confirm environmental management systems.		

During communications with brands we found that out of the brands that established a search mechanism to identify problem suppliers, 32 could be ranked as A, four as B, three as C and eight as D. The only brand that was ranked as E was Esquel. Esquel not only does regular searches, but also carries out third party audits on all suppliers with violation records, sends regular written explanations to the NGOs and explains progress made by suppliers, which overall sets a good example in regards to information transparency.

From this it's possible to see that the performance of many brands in regards to pushing suppliers for explanations on corrective actions is still seriously lacking. Many brands have still not pushed suppliers to carry out practical corrective actions, and of course have failed to reduce the environmental impact created by these suppliers on the environment and local communities. From a long term perspective, these brands have also been unable to eliminate the risks that supply chain pollution poses to their brand values.

6. 2 The Extension of a Brand's Supply Chain Responsibilities

1. An in depth look into the environmental management of a brand's supply chain – Reflections on good performance

We feel that a brand has a responsibility to actively find out and fully understand environmental compliance problems within their supply chain.

They should:

- i.) For the main parts of a product's life cycle, identify the direct and indirect relationships between a manufacturing company and a brand.
- ii.) Understand and investigate those stakeholders within these supplier relationships that hold the most power, and understand how they have an impact.
- iii.) Analyze those mechanisms that have an influence on basic environmental compliance targets, and that have an effective impact.

Environmental risk factors from garment manufacture cut and sew sectors are relatively few. However, the areas with very big environmental risks often exist deep into a brand's supply chain. The environmental management of suppliers, from final products to raw materials, as well as extending management deeper into the supply chain (such as fiber production and primary processing), and linking these type of management measures with improvements in pollution control, energy consumption, and biodiversity, all reflect the performance of a brand's supply chain environmental management.

The release of the new national discharge standard has sounded a warning to traditional textile brands that they need to pay very close attention to pollution discharge from the dyeing and finishing industries. The new standards also provide a new legal basis for the accurate measurement of dyeing and finishing emissions in terms of both quality and quantity. We feel that this is the perfect opportunity for those sociably responsible, conscientious, large scale, and well known textile brands to improve the environmental management of their supply chains.

- 1. Two ways that management can be spread deeper into the supply chain
 - i.) Tier one manages tier two

Brands can push their own tier one suppliers to conduct screening for violation records in their suppliers (which would be the brand's tier two), and when a violation is found push them to carry out corrective actions. We hope that through providing guidance and assistance on environmental management to their tier one suppliers, brands can gradually introduce these supply chain environmental management concepts into the management policies adopted by their tier one suppliers. This way a tier one supplier can understand and recognize these types of environmental management practices, and then willingly search for environmental violation records in tier two suppliers, and push them to carry out corrective actions when records are found.

As tier two suppliers gradually establish a comprehensive supply chain management system they can then act to influence tier three suppliers. In this way management can spread deep into the supply chain and eventually cover all levels.

ii.) Control of the most heavily polluting sectors

The most polluting sectors of a product's entire life cycle should be identified, and a brands influence on its supply chain should be used to strengthen the environmental management of these main materials suppliers.

Through progressive management of different tiers of their supply chain, and control of the most polluting sectors, textile brands can gradually understand and control the environmental risks in their entire supply chain, and move towards truly green procurement and manufacturing.

6.3 Quantitative Evaluation of a Brand's Environmental Information Disclosure

We feel that those brands that are not transparent cannot prove the validity of their commitments to environmental protection, and cannot carry out substantive communications with stakeholders.

The purpose of the preliminary "Corporate Information Transparency Index"¹⁵¹ evaluation of textile brands, carried out by IPE, was to push companies to use open environmental information to carry out initial screening for violations, so that even more stakeholders can benefit from extensive and substantive environmental information disclosure, and provide a road map to brands showing how their responsibilities to environmental management can be ensured throughout their supply chain.¹⁵² For details of the main CITI scoring criteria please see the table below.¹⁵³

		Respond and Follow up		Push Suppliers on Compliance & Corrective Actions		Extend Green Supply Chain Practices		Data Disclosure		Emissions Reduction				
Ranking	Brand	Respond to questions about Suppliers' Violation Records	Display an understanding of Industry Pollution Problems	Establish Supplier Screening Process	Push Suppliers on corrective actions and public explanations -	Push Suppliers to Disclose Self-monitoring Data	Push suppliers to search their own suppliers -	Identify main polluting sectors during a product lifecycle and push them to reduce pollution .	Push Suppliers to Disclose Pollutant Discharge Data	Push Suppliers to Disclose Pollutant Transfer and Recycling Data	Push suppliers to reduce energy/water use.	Push suppliers to reduce emissions -	Publicity for used product recycling plans	Total
	Weighting	3.+	3.	12	12	8.	10	10 -	12.	8.,	8.	8	6	100 -

Figure 50 – Main CITI evaluation criteria

We feel that brands publishing and actively disclosing supply chain management information has advantages, both internally and externally.

First of all, internally it can help to improve management levels by:

- Using real data and information to explain the necessity for corporate environmental policies, and the real importance of implementing those policies.
- Reflecting the degree to which a company's supply chain environmental management is integrated into the operations of the business, embodying the operating level of environmental management systems within the company.

It can also contribute externally to positive interaction between companies and stakeholders:

 $^{^{\}rm 151}\,$ This research has been carried out with the support of the SEE Foundation.

¹⁵² IPE and NRDC (Natural Resources Defense Council) are currently developing the CITI scoring system and plan on officially launching it in 2014.

¹⁵³ In the spring of 2014, IPE and NRDC will release a report which will provide specific details on the rules and regulations of the

CITI scoring system according to proven feasibility, specific evaluation content and logic, and the analysis of feedback received.

- A company has a responsibility to collect together all kinds of widely dispersed environmental data, set up a fair, interactive, two-way exchange platform to discuss a company's environmental and sustainable development commitments with stakeholders, and provide pre-conditions for those using the information to make choices, and to coordinate the relationship between the enterprise and stakeholders.
- Open information not only allows the possibility of public supervision, but also means that businesses can come together with industry and society and use their combined force to resolve environmental pollution problems.

7. Recommendations

The new discharge standards were formulated to prevent textile dyeing and finishing industry pollution discharge from having a serious effect on the aquatic environment. However, in our opinion, to realize this objective, merely promoting the new standard will not be sufficient and we must guarantee the new standards are enforced, which will require effort from all stakeholders.

7.1 Government

Our investigations found that many local governments have not fully implemented the new standards, and public disclosure of information remains unsatisfactory. We have the following recommendations in regards to this:

- Provinces with a large concentration of dyeing and finishing enterprises like Jiangsu, Guangdong, Fujian, Shandong, and Zhejiang, should immediately and comprehensively carry out monitoring in accordance with the new standards, and on these grounds publish enterprise supervision records. The five provinces should urge enterprises violating the new emissions standards to improve pollution control capacity.
- Jiangsu and Guangdong should quickly establish an online platform and push dyeing and finishing enterprises to publish their online real-time data, to allow for public supervision. At the same time, EPBs in all areas should guarantee that online monitoring discharge limits are the same as those in the new standard.
- Supervision departments should actively support all areas to move towards using market mechanisms, such as green supply chains, green credit and green securities, to help promote pollution control and emissions reduction in the textile industry.

The public disclosure of environmental supervision information is the basis of a green value chain. From this year, Zhejiang, Jiangsu, Guangdong, Fujian, and Shandong, where the dyeing and finishing industry is most concentrated, have already publish quarterly reports on the monitoring of enterprises. Zhejiang, Shandong and Fujian have already begun real-time publication of online monitoring data. Environmental organizations support and praise this new progress and urge all stakeholders to make good use of the data.

7.2 Enterprises

Environmental compliance should be the baseline for corporate responsibility. After the new standards were implemented, a large number of dye houses started to breach the new discharge standards. We suggest these dye houses implement and improve their processes, equipment and management as quickly as possible, both to ensure they adhere to the new discharge standards, and to lessen the impact of emissions on the local aquatic environment.

In the text above we looked more deeply at a brand's environmental responsibilities. We believe

that brands, as those formulating purchasing requirements, should improve and conscientiously implement responsible purchasing practices, which would help with the effective implementation of China's dyeing and finishing wastewater emissions standards.

• Those brands that have so far ignored violations within their supply chain should look to the leading brands for guidance, and immediately establish their own screening mechanism for identifying violation risks within their supply chain.¹⁵⁴

They should also:

- Push companies that have violated the new standards to carry out corrective actions, and under public supervision, have third party verification of the effectiveness of rectifications.
- Push suppliers to systematically publish pollutant release and transfer data, including energy conservation and pollution reduction targets standards and their completion status.
- Extend and link supply chain environmental management to heavy polluters upstream.

7.3 Consumers

Many of the brands mentioned in this report have a massive consumer base. The fact that textile product supply chains have widespread problems adhering to discharge standards means that our consumption of these products harms the environment and even public health in many areas.

We believe that consumers would not be willing to exchange water pollution and the damage to public health to pay for their favorite fashion items. We hope that consumers can see that requirements for green production are even clearer now, and technological requirements are increasingly able to be fulfilled. The level of environmental information disclosure in China has also expanded, making green procurement more feasible.

However, brands like Polo Ralph Lauren, Uniqlo, Tommy Hilfiger, Abercrombie & Fitch, Calvin Klein, ANTA, MetersBonwe and Hugo Boss are still passive when faced with supply chain pollution problems, and some do not respond at all.

The reason why many of these brands do not respond to questions raised by NGOs is probably because they don't hear the voices of local communities, and don't care about media exposure. However, they cannot fail to take into account the feelings of consumers.

We therefore call on you as consumers to use your own purchasing power to express your dissatisfaction with those brands that ignore problems in their supply chain. We hope you can push your favorite brands to change their purchasing practices, use your own green choices to help clean

¹⁵⁴ Please see appendix II for more details on the automatic comparison tool, The Ferret

up the fashion industry in China, and participate in the protection of China's environment.

Below are some specific suggestions:

- Write an email or card to your favorite brand explaining that you are concerned about pollution problems in the industry and would like them to improve their environmental work and supply chain management practices.
- To urge more consumers to get involved with cleaning up the fashion industry we encourage people to publish information about a brand's green procurement performance on the internet using social media such as a blog, twitter or Facebook.
- Check the CITI score of all the big name brands and only purchase from those with high scores and not from those with low scores.

Appendix 1 – Detailed Analysis of how comprehensively the New Standard has been implemented in Different Provinces

Zhejiang Province (as of 2nd quarter of 2013)

Already implemented the standard.

Information on key pollution source monitoring in Zhejiang Province¹⁵⁵ (which includes the cities of Shaoxing and Hangzhou), shows that a large number of textile mills are violating the new standard. However, information on exceedances for every newly added pollutant (such as chlorine dioxide) in the new standard have still not been comprehensively released, and it's not reported if the Category 1 pollutant, hexavalent chromium, was sampled at the workshop or production facilities' wastewater discharge outlet.

The Zhejiang Province Automatic Monitoring Information Disclosure Platform¹⁵⁶ shows discharge limit values for some enterprises. "Warning data" from the enterprise's automatic monitoring data are shown in red.

Fujian Province (as of 3rd quarter 2013)

Has already implemented the new standard. However, the discharge standards shown for key state monitored enterprises and those shown on the automatic monitoring disclosure system are different.

Information on key state monitored enterprise pollution source enterprises in Xiamen, Fujian Province, show that the new standard has already been implemented. From the 3rd quarter of 2013, the bulletin on key state monitored pollution source enterprises shows the information for 13 of the pollutants in the new standard (including AOX and chlorine dioxide).¹⁵⁷

The disclosure platform for publishing automatic monitoring data from key state monitored pollution source enterprises showed that Jinjiang Printing and Dyeing Co., Ltd's discharge standard for COD was 500mg/L (see figure 51 below). However, the "2013 3rd Quarter Status of Fujian Province Key State Monitored Pollution Source Enterprises," showed that the standard limit value was 200mg/L (see figure 52 below). Furthermore, automatic monitoring data for the enterprise showed that COD was monitored to be "234" but was said to be "within compliance levels", but in reality this COD concentration exceeded the limit value in the new standard.

¹⁵⁵ http://www.zjepb.gov.cn/hbtmhwz/gzfw/wryjdxjcxx/

¹⁵⁶ http://app.zjepb.gov.cn:8089/nbjcsj/

¹⁵⁷ http://www.fjepb.gov.cn/zwgk/zfxxgkzl/wrygk/wryjc/201310/t20131009_38346.htm

♠首页	基础信息		实时数据			历史数据		监测排		6 告	
晋江市印染织造有限公司历史数据											
日期: 查询											
企业名称及排放口	监测时间			D(mg/L)		1670/12		-N(mg/L)	1711- 10-101	备注	
晋江市印染织造有限公司	2013-11-15 00 时	监测值 211.4	排放标准 500.0	是否超标	迢标倍数 	监测值	排放标准	是否超标	超标倍数		
晋江市印染织造有限公司	2013-11-15 02 时	234.0	500.0	否							
晋江市印染织造有限公司	2013-11-15 04 时	220.4	500.0	否							
晋江市印染织造有限公司	2013-11-15 06 时	217.9	500.0	否							

Figure 51 – Fujian Province Automatic Monitoring Information Disclosure Platform

行政区	企业名 称	监测点 名称	监测日期	监测点流 里(吨/天)	监测项目名称	污染物 浓度	标准 限值	单位	是否 达标	超标倍 数						
					PH值	8.94	6-9	无量纲	是							
					生化需氧量	30.5	50	mg/L	甼							
					总磷	0.075	1.5	mg/L	是							
	福建省 晋江市 印染织 造有限	废水出 口	2013-7-25	680.00	化学需氧量	147	200	mg/L	是							
					色度	8	80	倍	是							
泉州市					苯胺类	0.207	1	mg/L	是							
≫K7H1D			0:00:00		六价铬	0.024	0.5	mg/L	是							
	公司				悬浮物	35	100	mg/L	肥							
					氨氮	3.47	20	mg/L	是							
											总氮	3.73	30	mg/L	툰	
					硫化物	0.033	1	mg/L	甼							
					二氧化氯	<0.27	0.5	mg/L	是							
		r i i i i i i i i i i i i i i i i i i i			I				_							

福建省2013年第3季度国控企业污染源废水监测数据审核表

Guangdong Province (as of 2nd quarter of 2013)

Not completely implemented

Monitoring data from Key Sate Pollution Sources in the cities of Shantou, Jiangmen, Zhongshan, Fuoshan and Guangzhou in Guandong province, shows that some places have implemented the new standard. For example, the "2013 2nd Quarter Monitoring Results for Key State Pollution Sources in Shantou," showed that the standards enforced for "Textile Dyeing Wastewater," were the direct discharge limit values from form one of the "Discharge Standards of Water Pollutants for Dyeing and Finishing of Textile Industry (GB 4287-2012)", and the second phase category II values from the "Water pollutant Discharge Limit Values (DB44/26-2001)". The COD discharge "limit value" for Shantou Shengye Textile Dyeing co., Ltd. was stated as 110mg/L which is less strict than the 100mg/L requirement in form one of the new standard. See figure 53 below for more details:

Figure 52 –Jinjiang Printing and Dyeing Co., Ltd's 2013 3rd quarter wastewater monitoring data verification form

企业名 称	监测类 别	排污口	污染物	排放浓度 (mg/m ³)	标准值 (mg/m ³)	达标 情况	执行标准
金威啤 酒 (汕	食品废	****	COD	61	500	达标	《水污染物排放限值》
头) 有限 公司	水	总排口	氨氮	2.55		达标	(DB44/26-2001)第二时 段三级标准。
汕头市 潮南区		总排口	COD	28	100	达标	
永丰针 织二厂		应排口	氨氮	1.25	12	达标	
汕头市 生业织		总排口	COD	31	110	达标	
染有限 公司		20 HF LL	氨氮	2.56	12	达标	
汕头市 龙凤印		总排口	COD	26	100	达标	《 纺织染整工业水污染 物排放标准》(GB4287-
染有限 公司	织染废 水	,20 HF LL	氨氮	0.712	12	达标	2012)表一"直接排 放"限值和《水污染物
汕头市 广信织 染实业	24	总排口	COD	78	100	达标	排放限值》(DB44/26- 2001)第二时段二级标 准。
有限公司		20 HF L4	氨氮	2.83	10	达标	76E -

Figure 53 – Information from the 2013 2nd quarter Shantou key state pollution source monitoring data

Information for all the pollutants in the new standard are still not published. For example, Zhongshan, Shantou, and Guangzhou release ammonia nitrogen and COD discharge data, but none of the five cities release discharge information for AOX. The results also fail to show if the category I pollutant, hexavalent chromium, was sampled at the workshop or production facilities' wastewater discharge outlet.

The Guangdong EPB has no platform for publishing on-line monitoring data.

Jiangsu Province (as of the 2nd quarter of 2013)

Still not comprehensively implemented

The "2013 1st Quarter Monitoring Results for State Controlled Wastewater Pollution Sources," showed that the discharge standard names used for some dyeing enterprises were still called the wastewater combined discharge standard, or Jiangsu Province discharge standard for enterprises, and the new standard had not been implemented. They have not published information for each pollutant from every enterprise, and furthermore, they have not stipulated whether the sample for measuring the category I pollutant, hexavalent chromium, was taken from the workshop or production facility wastewater discharge outlet. For example, the BOD and COD limit values for Yancheng Fountain Set Holdings were 300mg/L and 500mg/L respectively. The limit values for COD and color for Changshu Jinlong Printing and Dyeing Co., Ltd. were 200 and 1200mg/L respectively, which was less strict than the new discharge standard. For details please see the tables below.

企业名称	监测点名称	执行标准 名称 77天综合	监测日期	监测项目名 称	污染物浓 度	标准限值	单位	是否 达标	超标倍数
磨料磨具	排污口	75小55 排放标准	2013-2-20	化学需氧量	360	500	mg/l	是	
有限公司		HEARANTE		悬浮物	23	400	mg/l	是	
				氨氮	5.2		mg/L		
				硫化物	<0.005	2	mg/L	是	
				色度	3		倍		
				苯胺类	0.1	5	mg/L	是	
盐城福汇		纺织染整		六价铬	<0.004	0.5	mg/L	是	
<u> </u>	出水口	工业水污	2013-1-22	总铜	<0.05	2	mg/L	是	
555年100	шлг	染物排放	2013 1 22	悬浮物	42	400	mg/L	是	
45		标准		氨氮	0.577		mg/L		
				PH值	7.95	6-9	无量纲	是	
				生化需氧量	64.4	300	mg/L	是	
				化学需氧量	146	500	mg/L	是	
	, 		·	site west-performance.	and the difference				
企业名称	监测点名称	执行标准 名称	监测日期	监测项目名 称	污染物浓 度	标准限值	单位	是否 达标	超标倍数
				硫化物	<0.005		mg/L		
				二氧化氯	<0.27		mg/L		
		太湖地区 城镇污水		氨氮	3.44	5	mg/L	是	
		城镇石亦 处理厂及		总磷	0.02	0.5	mg/L	是	
		五生/及 重占工业		化学需氧量	32	60	mg/L	是	
				苯胺类	1.75		mg/L		
				六价铬	<0.004		mg/L		
				总铜	<0.05		mg/L		
				总氮	9.03		mg/L		
常熟市金				硫化物	<0.005		mg/L		
^{吊 烈} 巾金 龙印染有	接管口		2013-1-10	二氧化氯	<0.27		mg/L		
龙印架有 限公司	按官口		2013-1-10	色度	160	200	倍	是	
PIC A PJ		ar the data		生化需氧量	67.8	300	mg/L	是	
		江苏省接 管企业标		总磷	0.49	2	mg/L	是	
		官企业体		氨氮	4.85	25	mg/L	是	
		TH:		化学需氧量	454	1200	mg/L	是	
				PH值	7.12	6-9	无量纲	是	

Figure 54 – Information from the Jiangsu Province 2013 1st Quarter Monitoring Results for State Controlled Wastewater Pollution Sources

The Jiangsu online monitoring platform does not show pollutant monitoring results and discharge limit values

Shandong Province (as of the 2nd quarter of 2013)

The new standard has not been comprehensively implemented. Furthermore, the discharge standards shown in the Monitoring Results for State Controlled Pollution Sources and those in the online monitoring platform are not the same.

The "Bulletin on Shandong 2013 2nd Quarter Monitoring Results for Key State Monitored Pollution Sources,"¹⁵⁸ showed that the discharge standards for some textile dyeing and printing enterprises was stricter than the new standard, and the standards for some textile dyeing and finishing enterprises were much less strict compared to the new standard. However, the discharge standard being enforced is not shown. For example, for Jining Ruyi Printing and Dyeing Co., Ltd., the discharge standards for ammonia

¹⁵⁸ http://jcc.sdein.gov.cn/jcyw/201307/t20130705_226801.html

nitrogen and COD are 35mg/L and 500mg/L respectively, which is less strict than the requirements in the new standard. The ammonia nitrogen and COD discharge standards for Shandong Kingshore Tex were 10mg/L and 60mg/L, which is stricter than those in the new standard. Furthermore, Shandong only published data for COD and ammonia nitrogen. There is no information on concentrations or standard limit values for other pollutants. For details please see figure 55 below:

城市名称	详细名称	监测点名称	监测项目名称	污染物浓度(mg/L)	排放标准(mg/L)	是否达标
	郓城圣达如意印染有限公司	厂总排污口	氨氮	7.41	35	是
菏泽			化学需氧量	27	500	
	山东金号织业有限公司	北厂排口	氨氮	2.93	10	是
			化学需氧量	37	60	
		南厂排口	氨氮	1.92	10	是
聊城			化学需氧量	24	60]

Figure 55 – Information from the Shandong Province 2013 1st Quarter Monitoring Results for State Controlled Wastewater Pollution Sources

The automatic monitoring platform for provincial and state monitored pollution source enterprises in Shandong Province, ¹⁵⁹ showed that the COD discharge standard for some dyeing and finishing enterprises and the values in the key state monitored pollution source results were not the same. Some of the discharge standard values were much less strict than the requirements in the new standard. For example the COD discharge concentration for King Tex was stated as 400mg/L, which is different to the 60mg/L limit value in the standard mentioned previously. The COD standard shown for Huada Weaving is 1500mg/L, which is far less strict than the requirements for existing enterprises in the new standard. For details please see figure 56 below:



Figure 56 – Automatic monitoring information for King Tex from provincial and state controlled pollution source monitoring in Shandong

¹⁵⁹ http://58.56.98.78:8801/webgis_wry/webgis/#



Figure 56 – Automatic monitoring information for Huada from provincial and state controlled pollution source monitoring in Shandong

Appendix 2 – Introduction to "The Ferret" an Automatic Tool to Screen Suppliers for Environmental Violations

IPE has established an online database of pollution sources which now contains over 130,000 corporate supervision records. These records include those for water, air and solid waste problems. Because of the demand from international apparel brands and retailers to strengthen the management of their suppliers, the IPE and the Natural Resources Defense Council (NRDC) developed an automatic search tool to screen suppliers for violation records. The tool helps international brands and retailers to understand the environmental performance of their suppliers in China so that they can implement responsible sourcing practices. The software was developed by Carbonstop.

The Ferret allows users to search the data base for multiple suppliers simultaneously and to save search records;

It also supports "fuzzy" searches to overcome certain discrepancies in formulation of factory names; The Ferret also supports searches by year, location, and violation type; Links to the Pollution Map Database for automatic updates.

To use the software please see: <u>http://www.ipe.org.cn/member/reg.aspx</u> and register as a corporate user. Your account will then be submitted for approval.

The Ferret: If	PE-NRDC企业环境监督	管记录检索工具										
文件	供应商名单	分类查看	帮	帮助								
地区	导出供应商名单	9模板	查询结果: 共135206条环境监管记录									
全国	加载供应商名单		序号	企业名称	地区	监管年份	环境监管记录					
行业	多个地	₫⊠	1	中石化南京交通石油发展有限	江苏南京	2013	查看详情					
全部			2	南京公用水务有限公司	江苏南京	2013	查看详情					
违法类型			3	漳平市污水处理厂(漳平市恒	福建龙岩	2013	查看详情					
<u>水</u> 重金属	水 气 固皮 賃金属 程序违法 机动车尾气		4	南京化建产业(集团)有限公司	江苏南京	2013	查看详情					
	黑宝属 程序进法 (11初半尾飞 全部 清除			南京化学工业园热电有限公司	江苏南京	2013	查看详情					
监管年份			6	南京高速齿轮制造有限公司	江苏南京	2013	查看详情					
2004	2005 2006	2007	7	南京博源医药科技有限公司	江苏南京	2013	查看详情					
2008	2009 2010	2011	8	南京恒昌生物医药有限公司	江苏南京	2013	查看详情					
	2013 全部 清除		9	上海拓力迅能源环保工程有限	上海上海市区	2013	查看详情					
单个供应问	育名称		10	南京皇厂河货运服务有限公司	江苏南京	2013	查看详情					
	与供应商名单匹配 查询			南京市城区防汛指挥部办公室	江苏南京	2013	查看详情					
□ 与供比				南京工业大学	江苏南京 111	2013	查看详情					

Figure 57 – Screenshot showing "The Ferret" in action